How clicker technology affects students' voting behavior and attitudes

Andrea Bair, Jennifer Stempien, Greg Tucker, and Eric Tilton

The Department of Geological Sciences University of Colorado at Boulder

Or, if you do this:

Modified Peer Instruction Step 1: Pose question Step 2: Student-student discussion Step 3: Vote Step 4: Follow-up discussion

Do you really need this?



A Faculty question: Clickers or raising hands: is there really a difference?

Others are asking this question too:

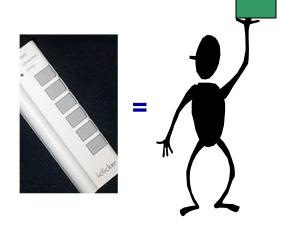
Clickers or Flashcards: Is There Really a Difference?

THE PHYSICS TEACHER Vol. 46, April 2008

N. Lasry, John Abbott College, Montreal Canada, and Harvard School of Engineering & Applied Sciences, Cambridge MA

Found no difference in learning gains between flashcards cards and clickers, and concludes:

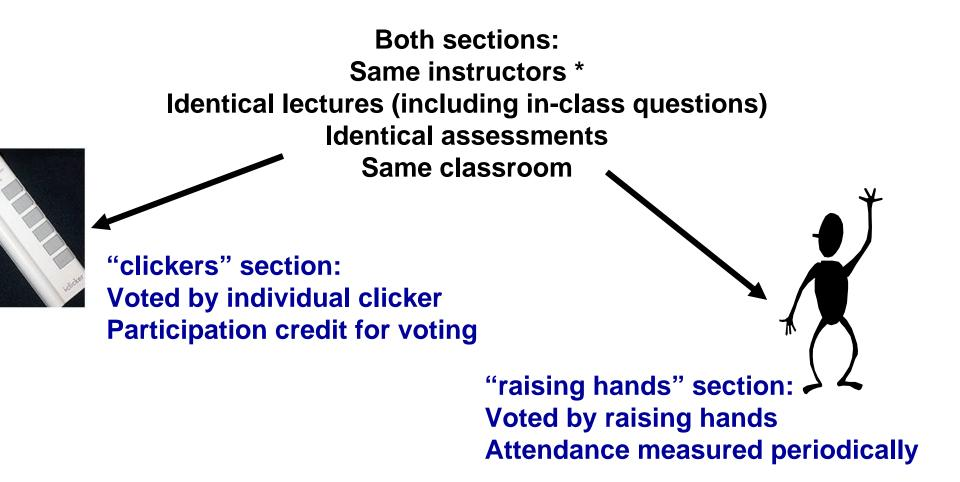
"These data show that clickers do not provide any additional learning benefit to students."



₂ Key message: Pedagogy is major factor

A unique teaching situation: can we do an experiment testing this question?

2 sections of Geology 1: introduction to physical geology, Spring 2007



*Instructors traded off teaching both sections 4x over the semester.

Methodology

Qualitative data (thematic content analysis): (Focus on student behavior and attitudes; question implementation) Periodic classroom observations (two observers) Student interviews and informal conversations

Qual/Quant data:

Student behavior and attitudes

Student survey (multiple choice and open-ended responses, built off of observations, student interviews, and informal conversations)

(we also examined Performance via course and exam scores, and a measure of Learning Gains on a concept inventory)





Observed differences in student behavior

Most students in attendance voted (as judged by seats in room)	Students appeared to vote in much lower proportion
Students voted for multiple answers (simultaneous)	Students usually voted for a single answer (sequential)
Most students answered on their own (instructions for peer discussion ~50% of time)	Some students glanced around at their peers before voting, and voted with the majority

Observations on faculty behavior

Wait time fairly easy for faculty to judge	Wait time more difficult for faculty to judge	
Easy and fast to get aggregate student votes– instant histogram	Takes longer to estimate student votes, and not very accurate	

In student interviews and informal conversations, major themes emerged as to student perceptions of the difference between voting methods, as well as their impacts:

- 1. Anonymity: primarily impacts participation and honest voting
- 2. Accountability: primarily impacts participation
- **3. Feedback** to students and instructors on student thinking is more useful with clickers (get instant accurate vote tally, display histogram)

Example of part of a student interview:

Student 1: *I* guess *its* [using clickers] *better than having people raise their hand in class because of the whole flock mentality, like if nobody is going to raise their hand for D but if you thought it was right like you aren't going to raise your hand either.*

Interviewer: Ok

S1: So its more individual and private, which I like, yeah. I would say I like it better than raising your hand, because everyone is going to raise their hand with the majority, so they don't look stupid.

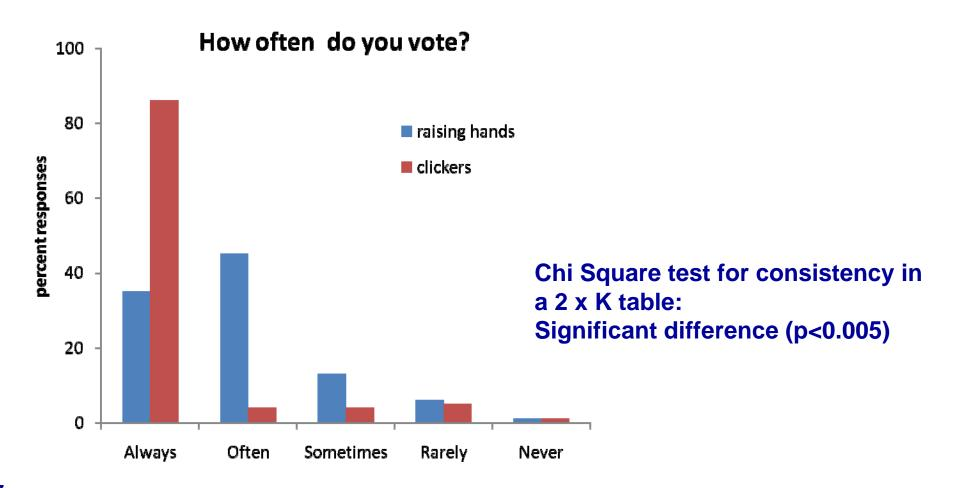
Theme and impact:

Anonymity leads to honest voting

Behavior/attitudes survey

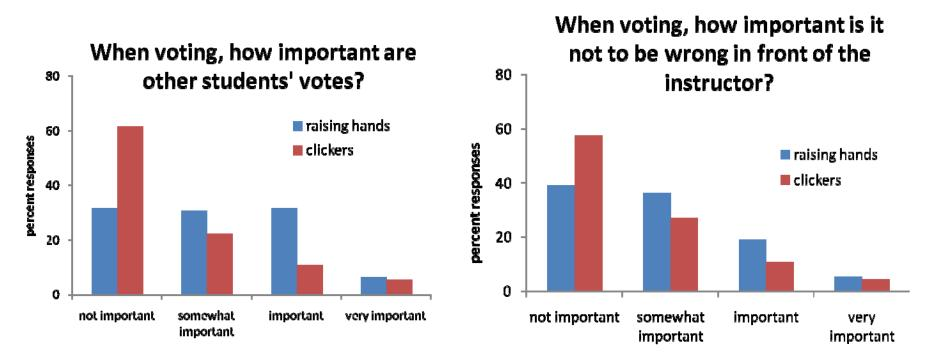
Student self-reported participation

Students behaved differently in the two treatments: fewer students voted in the "raising hands" section, and tended to vote with the majority.



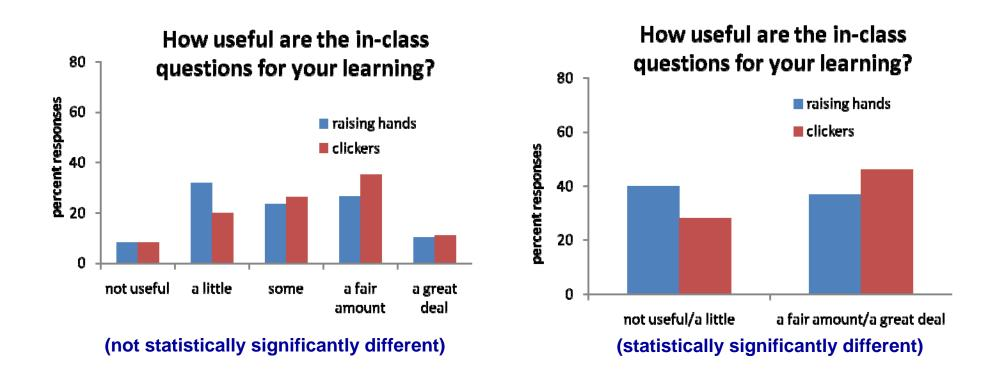
Why do fewer students participate in the "raising hands" section?

The anxiety of appearing "wrong" in front of the instructor and fellow students was a significant factoring preventing students from voting honestly and in at least some cases, from voting at all.



(both statistically significantly different)

Students value questions+clickers more than questions+raising hands (when questions are identical!)



Individual students noted WHY they thought clickers were preferable

Representative student responses

"Voting was done by raised hands, so people rarely voted different than the majority. I didn't have a problem really, but I'm sure it played a part for some others."

"I thought that clickers were helpful. It made it easier for the teacher to see how many people actually understood what we were talking about without embarrassing anyone and picking on them."

"i think it would be better to use clickers instead of hand raising so it would be more obvious if all the students understood the topic"

"Clickers would have been nice because then people would be forced to answer and the voting results could lead to better discussions" Histogra

Theme

Anonymity

Anonymity Instant feedback on aggregate student responses

Instant feedback on aggregate student responses

Individual accountability Histogram generates discussion

Discussion

The clicker technology offers four characteristics that can substantially improve student engagement over other voting methods:

1.High degree of public anonymity (peers and instructors can't identify individual answers during voting).

2.Private accountability (students receive course credit for voting – automatically recorded).

3.Automated, instant tallying of aggregate student responses allows more meaningful and effective feedback to instructor.

4.Aggregate student responses can be quickly displayed to students.

(Note: these clicker features could be overridden, not used, or used against best practice implementation, but can be easily exploited to SUPPORT best practice)

This supports previous work highlighting the importance of a ₁₁subset of these characteristics.

Clicker technology offers three attributes that are difficult (if not impossible) to achieve with other voting methods.

Voting/feedback method	Public anonymity	Accountability	Student response counting
Clickers	High	High	Instant, accurate, automatic
Flashcards, Communicube	Moderate	Low	Short delay, estimated, manual*
Raising hands	Low	Low	Short delay, estimated, manual
Written response	High	High	Long delay, accurate, manual

*but reportedly training/extra instructors can give highly reliable counts (Bostock et al. 2006) modify this: add the instant feedback forms – immediate response to students on their own answer, but no sense of rest of class and delayed feedback to instructors.