

# Campus Controller's Office

Department Property Management Training

**Session I: General Overview** 





### Departmental Asset Management

# Introducing the Stimulating and Thought-Provoking World of Asset Management







#### Introductions

#### **Alaina Disterlic**

**Property Accounting Specialist** 

Alaina.disterlic@colorado.edu

#### Melissa Keller

**Property Purchasing Accountant** 

melissa.keller@colorado.edu

#### Moderated by:

Carol Shannon: Training & Development Specialist



#### Ask Questions at Any Time

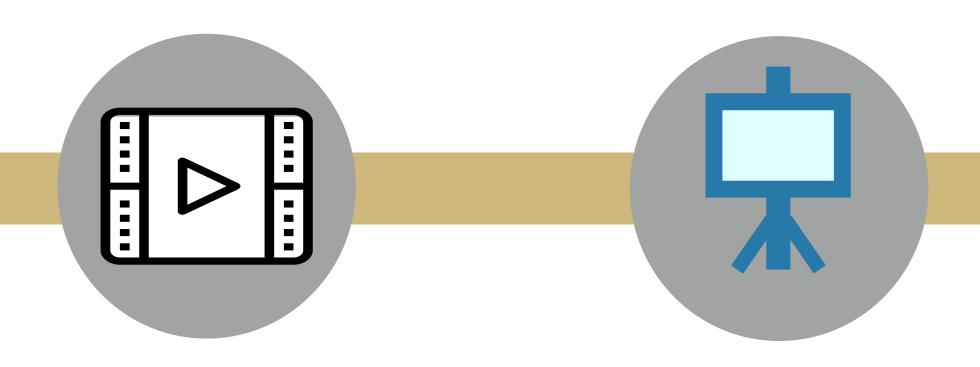
Using the Q&A Feature





#### Recording and Slides Available:

colorado.edu/controller/training and colorado.edu/property









**Inventory System** 

**System Features** 

**Capital Equipment Purchasing** 

**Tagging & Non-Capital Equipment tracking** 

**Methods of Disposal** 



#### **Fun Facts**

CU is the only higher education institution with assets that have gone to all planets in the solar system (even Pluto!\*)

Total Number of all tagged property: Over 13,000 assets

Oldest tagged item is a Persian Rug from 1931

There are tagged assets on all seven continents and the International Space Station



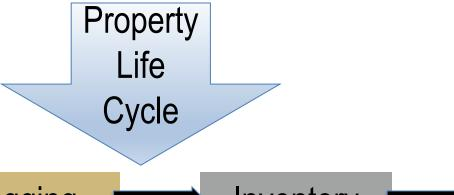
### **Property Management Team**

Property Accounting Office (PAO)

Office of Contracts and Grants (OCG)

**Property Services** 

Department Property Manager (DPM)



Purchasing

**Tagging** 

Inventory

Disposal/Transfer



# Why is Inventory Important?

**Investment** - \$362,410,414 (Equipment, Software, ND Collections) invested within 13,450 tagged items. (67% CU Titled, 33% sponsor or federal titled)

- \$22,974,466 Active Fabrications Balance = 374 tags
- FY21 saw 800 tags retired = \$10,087,100.66. 95+% had fully depreciated.

**Mobility** – Historically, one-third of tagged items either move, transfer, or are surplused within the two-years between inventories.

**F&A Base Year** – FY22 is currently our Base Year for F&A Negotiations (also known as our overhead rate on grants and contracts).



## **Inventory During COVID 19**



All departments have been assigned and most completed biennial inventory by 3/31/2022



Since we did ¾ of the departments all in the 'COVID' group, subsequent inventory cycles may be spot checks of high-risk items until all groups are back into their normal quarter cycles.



Focus on high priority/high risk items for physical verification \*High end laptop/microscope vs. an MRI machine





# **New Inventory System**

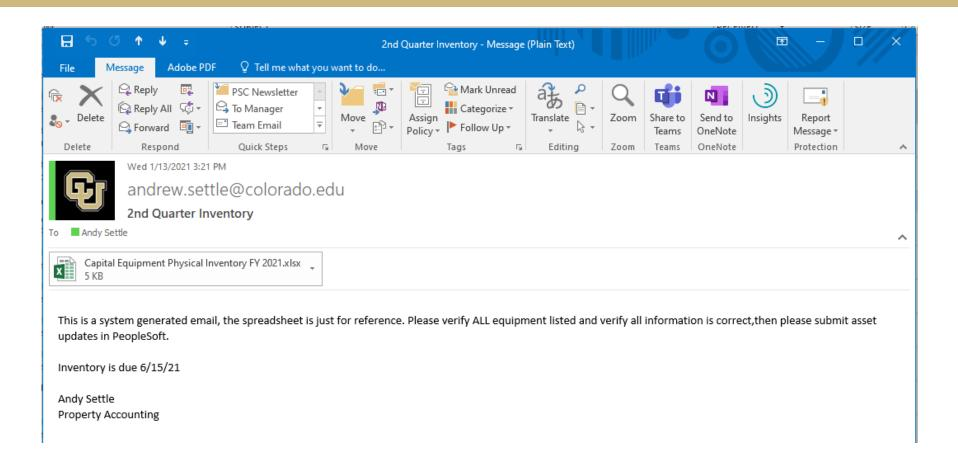
**Access:** You will get access to the PeopleSoft Finance System as soon as Melissa Keller sets up your department. To add additional people to your dept set up; email the EID to <a href="mailto:property@colorado.edu">property@colorado.edu</a>

#### You will receive two emails:

- System generated with Inventory list for reference
- Instructions and procedures sent from Melissa Keller
- If you need a more detailed list of asset with purchase information, just email me.

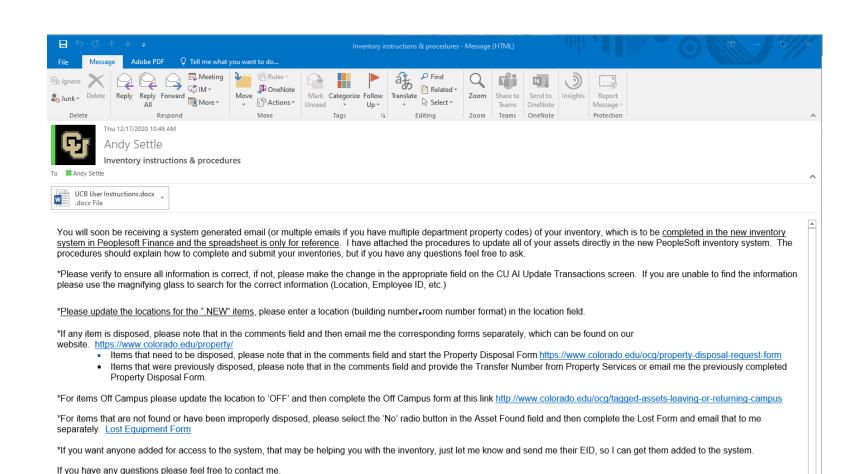


## System Generated Email





#### Instructions and Procedures Email





# **New System Navigation**

Main Menu > Asset Management Tile > Asset Inventory Transactions > Update Inventory Transactions

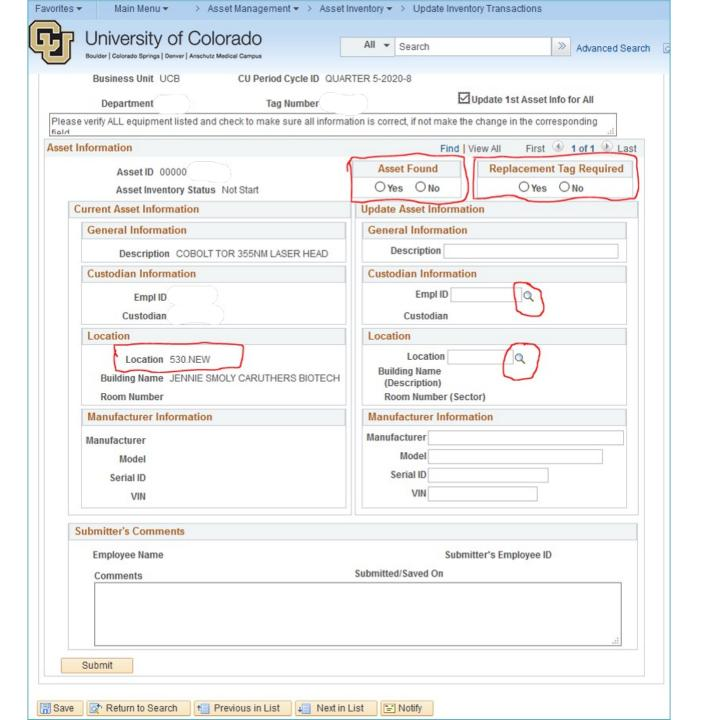
**Step One:** Enter your department code. If you don't know your code:

- Click the magnifying glass and search
- Code(s) included on spreadsheet from systemgenerated email
- This will list your assets

**Step Two:** Click on the asset to update fields, then click submit. Click next in list to go to next asset.

- Required fields: Asset
   Found & Replacement tag
- To find a location, employee, etc.; click the magnifying glass







#### **New Inventory System Best Practices**

Update locations for ".New" item locations.

For those in back! Location, Location, Location!

For Items that are/were disposed, select "Not Found" (note this in comments field.

- Include the Disposal Request (Transfer) number
- Email disposal form to property@colorado.edu

For items off campus please update the location to "OFF" and then complete the Off Campus Form.

For missing items or those which were improperly disposed select "Not Found". Please note that in comments field.

• Email the lost form separately to Alaina.Disterlic@colorado.edu



## **New Inventory System Quirks**

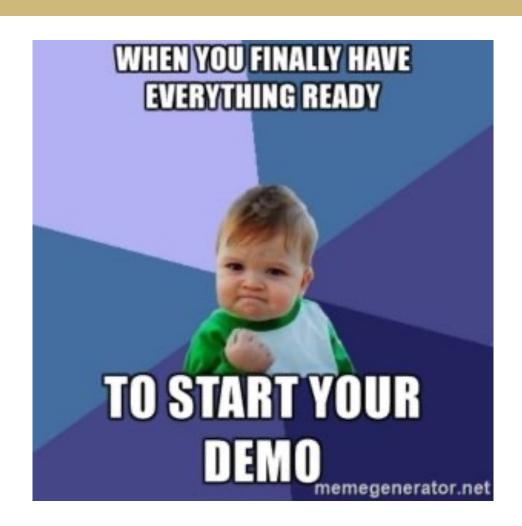
PeopleSoft limitation: Only 300 assets will display at a time.

- If you have more than 300 assets you can filter by custodian, location, department code (if you have more than one)
- Assets will disappear once you submit them

If you have multiple department codes you will receive a system-generated email for each code.



# **Inventory System Demo**





# Trivia: What is the oldest tagged asset for CU Boulder?







## Capital Equipment Requirements

- A piece of equipment that is >=\$5,000
- Has a Useful Life > one year
- Item must be a tangible piece of equipment which is not permanently fastened to a building and does not lose its identity
- Software purchased that is >=\$5,000 with a useful life >one year
- Items not considered capital equipment are repairs, services and consumables



## Purchasing a Capital Asset

- Equipment purchases shall be initiated in accordance with procedures outlined by the Procurement Service Center
- 810100 is the account code to use for capital equipment purchases. Fabrications use 810700 (to be discussed later)
- The PAO monitors 810100 and issues a tag for items purchased



## Purchasing a Capital Asset

- For a Purchase Order (PO) to be considered capital equipment we go off the unit cost not the PO total
- Example: You are purchasing ten laptops costing \$1,500 each. The PO total is \$15,000 but this PO is not considered capital equipment because each laptop only costs \$1,500
- The new purchased equipment is usually recorded at the amount shown on the vouchers or invoices, including shipping and installation costs



# Purchasing a Capital Asset

- For purchases involving trade-ins, the new item is recorded on property records at the actual cost of the new item plus the value of the equipment traded-in
- You can put important information in the comments section of the PO for PAO to see ie; the equipment location, serial number and what custodian you would like in the system



#### **Problems Most Common with PO's**

Dollar amount wrong-single item amount vs. PO total

Non capitatl items-repairs, consumables, extended warranty



#### **Account Codes Monitored**

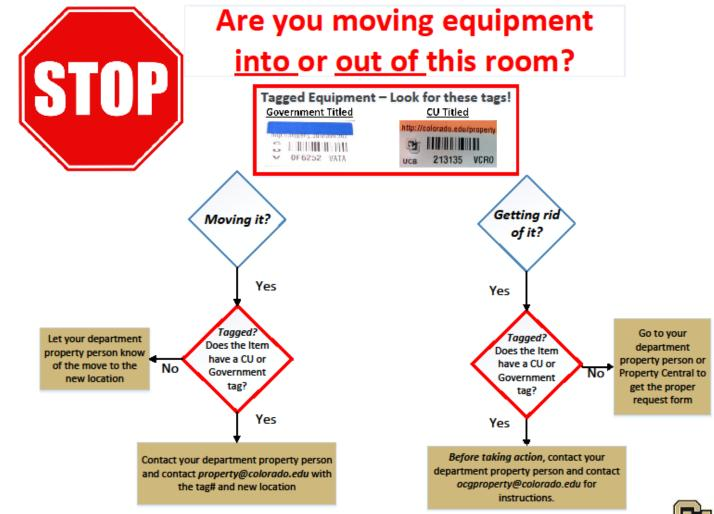
810100	EQUIPMENT FIXED ASSETS	EQUIPMENT >=\$5,000
810200	EQUIPMENT FIXED ASSETS	EQUIPMENT >=\$5,000 Gov't Title: OFxxxx Tags
810300	Private Titled to be Delivered to the Sponsor when done	EQUIPMENT >=\$5,000 Deliverables: 0Wxxxx Tags
810350	EQUIPMENT FIXED ASSETS	Software >= \$5,000
810700	EQUIPMENT FIXED ASSETS	EQUIPMENT COMPONENTS
810800	EQUIPMENT FIXED ASSETS	FEDERAL EQUIPMENT COMPONENTS
810402	Art & Non-depreciable Collections	Art >= \$5,000





#### **Moving Flyer**

#### Right click, open Hyperlink





Department Property Manager:

## **Tagging**

#### Within **twenty one** days of receipt of the tag:

- Take note of the serial number of the item and its exact location
- Determine the correct departmental custodian for the item
- Enter serial number and location (or license plate number if vehicle) on the New Equipment Tag Form and send it to: <a href="mailto:property@colorado.edu">property@colorado.edu</a>
- You can change the description if desired (limit 30 characters)



#### **Tagging Best Practices**

Try to place the tag in a very prominent location, ideally in the front of the item, so that the tag is easily seen.

When tagging an item (and during inventory) we like to take a few pictures:

- One up close to be able to read the tag easily
- One further back to be helpful in the future. To find and identify the item & where in the room it might be



# Tagging: Up Close





# Tagging: Picture of tag placement





#### Tagging: Picture of where in the room





#### Non-Capital Equipment Off Campus

Any non-capital (under \$5k) assets (laptops, monitors, etc.) should be tracked at the department level for any equipment going off campus for longer than 30 days.

PAO will provide Departments with gray IT property tags for the department to put on the computers and IT equipment to help with the tracking of the equipment

Each department will receive a batch of tags at a time. The batch size will be determined by the department size so that you have plenty of tags on hand.





## Non-Capital Equipment Off Campus

We are working with HR to get an HCM tool set up in production, so that a computer can be linked to an employee through HCM. Once this tool is available we will inform the departments.

- Departments will be able to enter the Non-Captial tag number into the HCM Tool.
- There will be a demonstration of this HCM tool on March 8th at 11am (Zoom link can be found at <a href="https://www.Colorado.edu/property">www.Colorado.edu/property</a>. So, please have your office managers/non-capital equipment tracking designees attend this demonstration if you are interested in pursuing this tool.
- Use of the HCM tool and departmental tracking of non-capital equipment is encouraged but not required.




## Non-Capital Equipment Off Campus

Exceptions: Items that will still require a 6 digit capital tag number be assigned and tracked for Non-Capital assets:

- Computers/IT items going International
- Computers/IT items purchase on a project that is at high risk
- All equipment that is not a computer or IT equipment under \$5K

PAO can also provide tags that just say Property of University of Colorado if you want to have a reminder tag for anyone but not track it. Please email Melissa to request those tags.



Any off-campus assets shall only be used for University business; the person taking the item will be responsible for the condition of the item, and they shall make sure the Item is returned to campus after use/deployment.

# Removing Equipment from your Departments Inventory

How is a piece removed from the Inventory

- Transfer within CU
- Transfer to another institution
- Donation
- Trade in
- Sale
- Surplus
- Cannibalization
- Loss
- Theft

Each of these situations have specific definitions, restrictions, approvals, and record keeping that must be followed!



## **Disposal Process**

**Step One**: Complete <u>disposal form</u> on Property Central <u>www.colorado.edu/property</u> for:

- Transfers to an outside institution
- Donations can only be donated to a non-profit
- Trade-ln's
- Sale
- Surplus (If purchased on a contract or grant)
- Abandoned in place



#### **Step Two**

Submit disposal in Assetworks for Property Services to come pick it up and physically dispose.



# Form Routing

Disposal Form: Disposals/Transfers outside CU/Donations

Department Property Manager Custodian





#### **External Transfer**

A transfer to another Institution or non-profit organization (donation)?

Fill out the disposal form using the code "TOI"

- Once Alaina Disterlic has acceptance from the receiving institution it can be transferred
- Once it leaves campus, email Alaina Disterlic and she will remove from the inventory
- Property Services will need the new institution's 501C number



## Trade in, Sale, Surplus

Fill out the disposal request form

For a **Trade-In** follow above using code "TI": contact <a href="mailto:melissa.keller@Colorado.edu">melissa.keller@Colorado.edu</a> to ensure the cost of the trade-in gets added to the cost so it reflects the actual value.

For Sales follow above using code "SA": contact <a href="mailto:shawna.stushnoff@colorado.edu">shawna.stushnoff@colorado.edu</a>

For **Surplus** follow above using code "EX"

For Cannibalization for parts follow above using code "CA"



#### **Loss or Theft**

For a **loss**, fill out the **Lost Equipment Form**, get appropriate approvals from head of department (Department Chair, Manager) and email: property@colorado.edu

For a **theft**, Call the CU police Department and start a Police Report. Send the Police

Report number to property@colorado.edu and Risk Management



### **Internal Transfer**

#### A transfer to a different CU department?

- Complete the <u>Transfer</u> Form
- Work with the DPM of receiving department to get all information
  - ➤ Property Code, Building, Room Number, Custodian
- Route through DocuSign to get signatures
- If it is sponsored equipment, also route to <u>ocgproperty@colorado.edu</u> for signature
- Email signed and completed form to <u>property@colorado.edu</u>



## **Property Management Team**

The **Property Management team** consists of:

You: The Department Property Manager

**Us:** Property Accounting Office

Office of Contracts & Grants: When items are purchased on a contract/grant

**Property Services**: When items are disposed

In other words, it takes a village campus to raise a successful inventory!





## **Property Resources**

**Property Central Website**: One stop shop for all your property needs.

http://www.colorado.edu/property

Gifts and Donations giftsinkind@cu.edu



**Lease Purchases** 

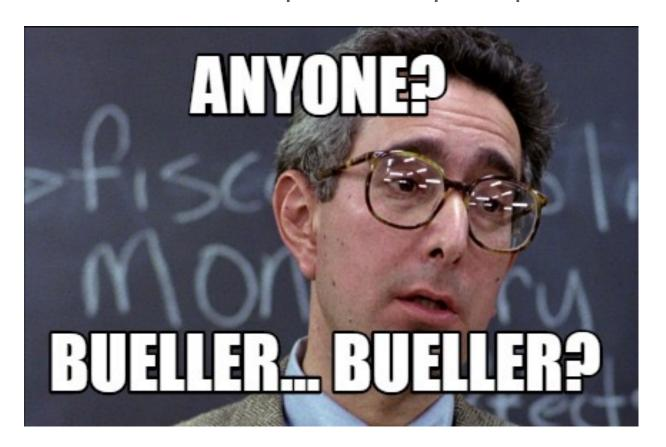
Contact: Michael.Ruybal@Colorado.EDU





## **Trivia Time**

What is the first step in the disposal process?





## **Trivia Time**

What continent does **not** have a CU asset on it?





## For Questions:

The **Property Accounting Office** is here to help!

Property Central Website: <a href="http://www.colorado.edu/property">http://www.colorado.edu/property</a>

Alaina Disterlic
Property Accounting Specialist
Alaina.disterlic@colorado.edu

Melissa Keller
Property Purchasing Accountant
melissa.keller@colorado.edu

