

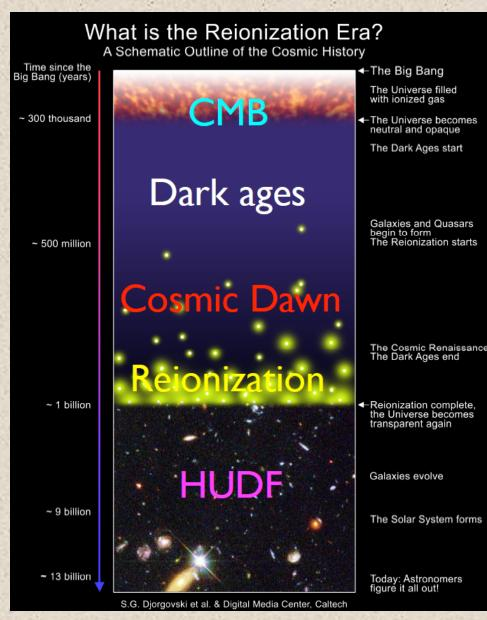
# Spaced-based Extraction of the Global 21-cm Spectrum

David Rapetti<sup>1,2</sup>, Jack Burns<sup>1</sup>, Bang Nhan<sup>1,3</sup>, Rich Bradley<sup>3</sup>, Keith Tauscher<sup>1</sup>, Eric Switzer<sup>4</sup> <sup>1</sup>University of Colorado Boulder, <sup>2</sup>NASA ARC, <sup>3</sup>NRAO, <sup>4</sup>NASA GSEC

URSI AT-RASC, Gran Canaria

May 29, 2018

## **Current cosmic knowledge**



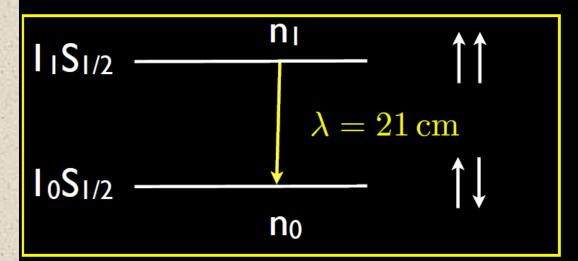
May 29, 2018

- We have measurements of
  - The early Universe from e.g. the CMB.
  - The Universe since about 1 billion years ago from distant galaxies by e.g. the Hubble Space telescope.
- But, we have little knowledge on the:
  - Dark Ages
  - Cosmic Dawn
  - Onset of reionization
- During the Dark Ages, the Universe consisted almost entirely of neutral hydrogen.

# **21-cm hyperfine transition**

$$\nu_{21cm} = 1,420,405,751.768 \pm 0.001 \,\mathrm{Hz}$$

Hyperfine transition of neutral hydrogen



Spin temperature describes relative occupation of levels

$$n_1/n_0 = 3\exp(-h\nu_{21\rm cm}/kT_s)$$

### Useful numbers:

 $\begin{array}{l} 200\,\mathrm{MHz} \rightarrow z = 6 \\ 100\,\mathrm{MHz} \rightarrow z = 13 \\ 70\,\mathrm{MHz} \rightarrow z \approx 20 \end{array}$ 


 $t_{\text{Age}}(z=6) \approx 1 \text{ Gyr}$  $t_{\text{Age}}(z=10) \approx 500 \text{ Myr}$  $t_{\text{Age}}(z=20) \approx 150 \text{ Myr}$ 

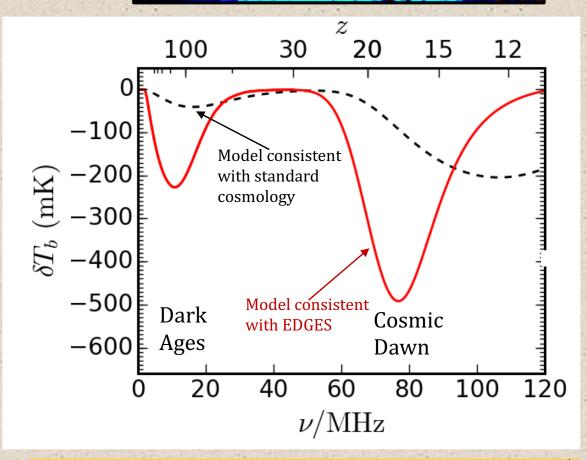
May 29, 2018

URSI AT-RASC, Gran Canaria

Slide credit: J. Burns

## Global 21-cm signal from the first luminous objects





## **Spectral Features:**

A: Dark Ages (test of standard cosmological model)

- B: First stars ignite (Cosmic Dawn)
- C: Black hole accretion begins

Models courtesy of Jordan Mirocha

May 29, 2018

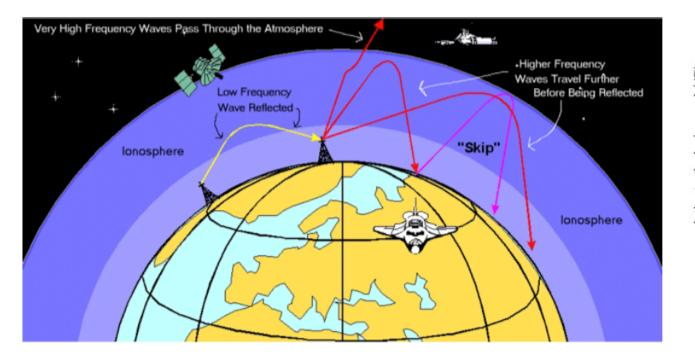
 $\delta T_b(z) = 27x_{\rm HI}(z) \left(1\right)$ 

URSI AT-RASC, Gran Canaria

 $\left(\frac{T_{\rm CMB}(z)}{T(z)}\right) \left(\frac{1+z}{10}\right)$ 

# Near Earth Radio Environment

## No place on/near Earth is Dark at Low Frequencies (LF radio "smog")

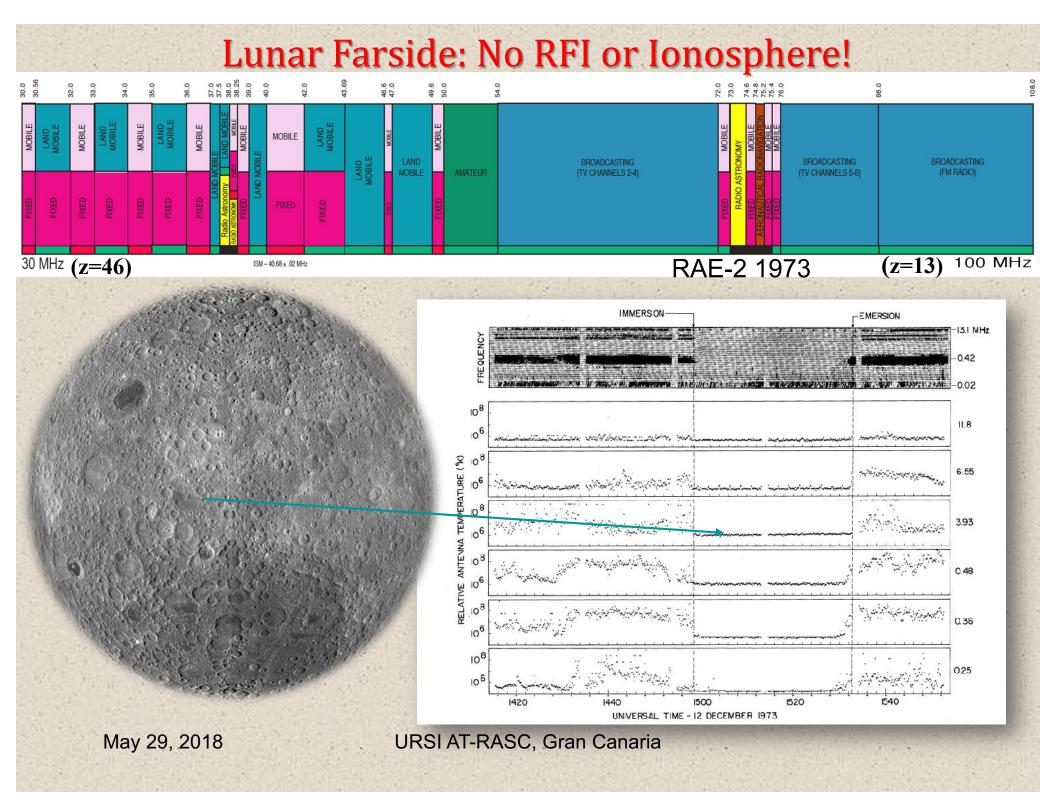


 $Y_{\text{GSE}}$ 150 100 50XGSE mean power relative to the background (dB) 23 Oct 97 40 Rf 3 2.5 29 Oct 97 2 93 Rf 1.51 12 Nov 97 157 R<sub>F</sub> 12 14 0 2 10 6 observing frequency (MHz)


Slide courtesy of C. Cecconi, Observatoire de Paris

24h averages from Wind/WAVES

May 29, 2018



# **Dark Ages Radio Explorer (DARE)**

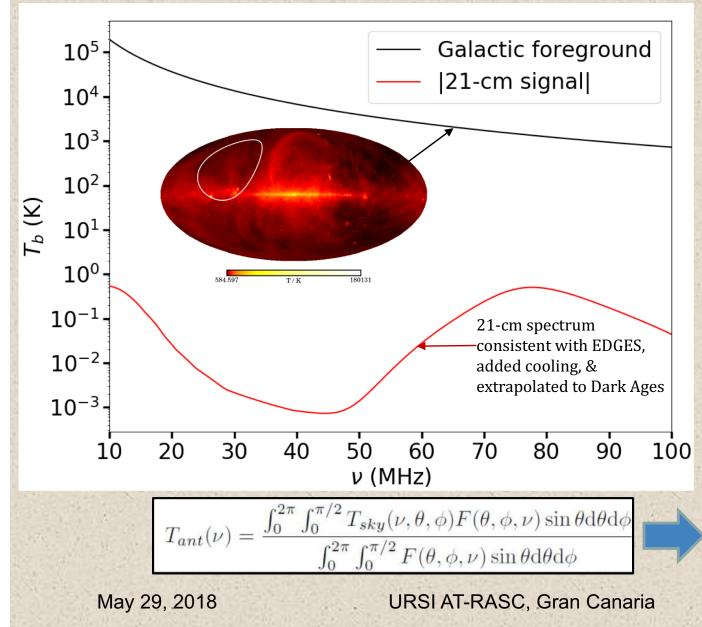


- Space mission concept that uses dual polarization bicone antennas to measure the global 21cm signal from the lunar farside.
- In this way, it avoids Earth-based challenges like ionospheric effects and RFI as well as radio solar emissions.
- See also the website of our SSERVI team NESS (Network for Exploration and Space Sciene): https://www.colorado.edu/ness/

URSI AT-RASC, Gran Canaria

May 29, 2018

## **Challenges of the Global 21-cm Observation**



#### **Foreground Characteristics**

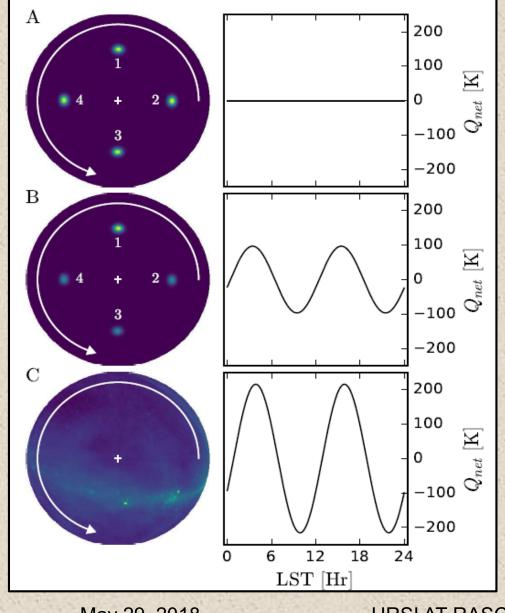
- Spectrally smooth
- Spatial structure
- Polarized

#### **Signal Characteristics**

- Spectral structure
- Spatially isotropic
- Unpolarized

Weighting by antenna beam introduces spectral structure in foreground (e.g., Bernardi *et al.* 2015, Mozdzen *et al.* 2016)

## Experimental design: Induced polarization Novel technique to break degeneracies



Left: The observed source distribution where the cross is the pointing center and the white arrow is the rotation direction of the antenna.

Right: The net Q Stokes vector as measured by a symmetric Gaussian beam at 60 MHz.

Case A: Four identical sources symmetric about the boresight resulting in a net zero polarization vector under rotation.

*Case B*: Four sources symmetric about the boresight where source one is enhanced in intensity resulting in a non-zero net polarization vector.

Case C: The real sky resulting in a non-zero net polarization vector.

See Nhan et al. (2017) for further details.

May 29, 2018

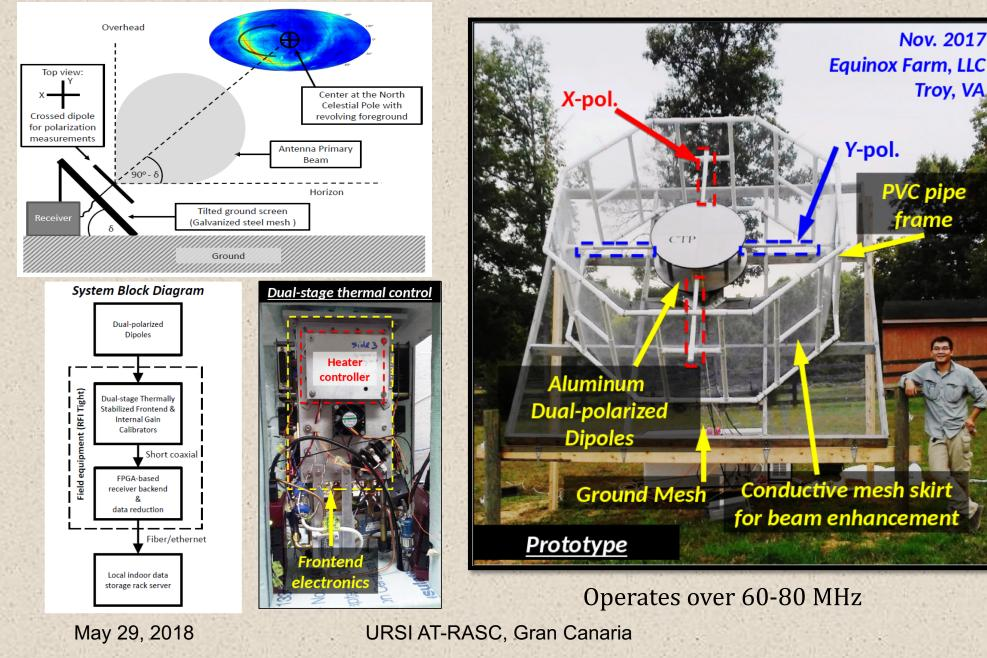
### The Cosmic Twilight Polarimeter (CTP): Dynamic Polarimetry Testbed

Nov. 2017

Troy, VA

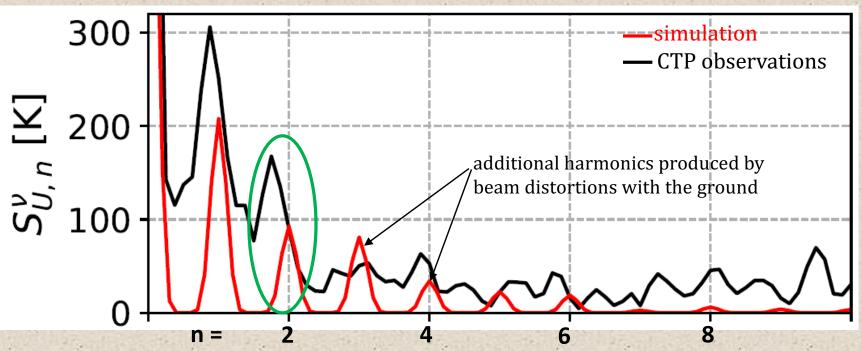
Y-pol.

#### Nhan, Bradley, & Burns (2017)



## **Initial CTP Results**

B. Nhan, 2018, Ph.D. dissertation, U. Colorado



- Data consist of Stokes I,Q,U,V in frequency channels as a function of time at  $\approx$ 82 MHz.
- After extensive RFI editing and averaging, Fourier transform binned data channels to measure dynamical frequencies (n) for Stokes Q,U.
- n = 2 is expected twice diurnal signal and is tentatively detected in these data.
- Caveats:
  - Simulation only contains first order models of beam distortions due to ground and horizon effects.
  - Very few clean channels due to severe RFI.

May 29, 2018 URSI AT-RASC, Gran Canaria

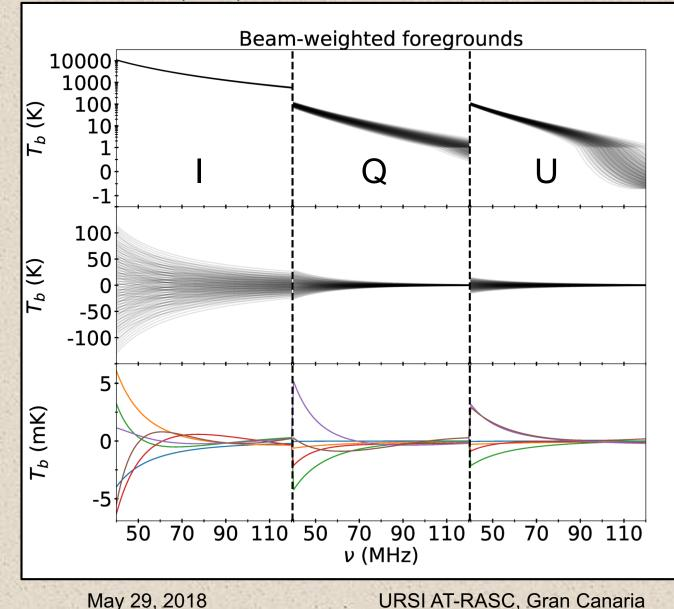
# Singular Value Decomposition (SVD) $M = U \Sigma V^{T}$ Training Set: Ordered basis functions:

 $(N_{channel} \times N_{curves})$   $(N_{channel} \times N_{channel})$ 

- SVD computes and orders the orthogonal modes of the N<sub>curves</sub> curves of the training set, M, by importance.
- $\Sigma$  is a diagonal matrix containing the importance of the modes (square root of eigenvalues of  $MM^{T}$ ).

## Experimental design: Induced polarization Including the Stokes parameters into the likelihood

Tauscher et al. (2018)

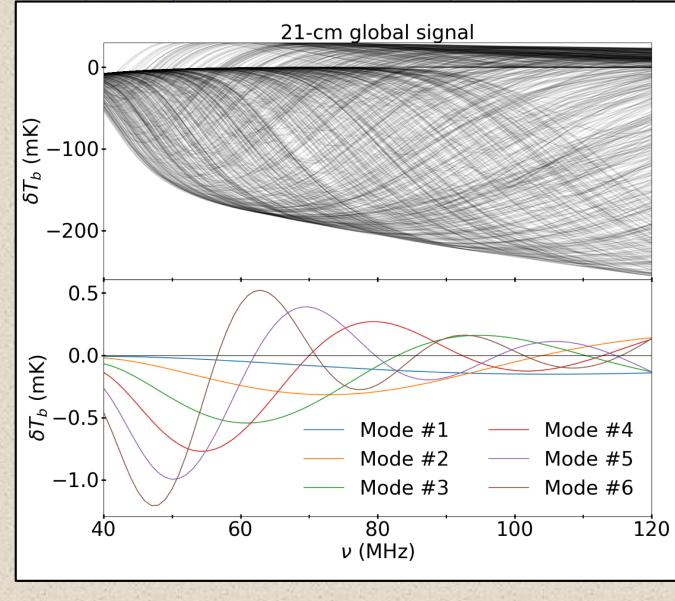


Beam-weighted foreground training set for a single rotation angle about one of the 4 antenna pointing directions (top), the same training set with its mean subtracted (middle), and the first 6 SVD basis functions obtained from the training set (bottom).

The different rotation angles about the antenna pointing direction are part of the same training set so that SVD can pick up on angle-dependent structure and imprint it onto the basis functions.

### Global 21-cm signal training set

#### Tauscher et al. (2018)



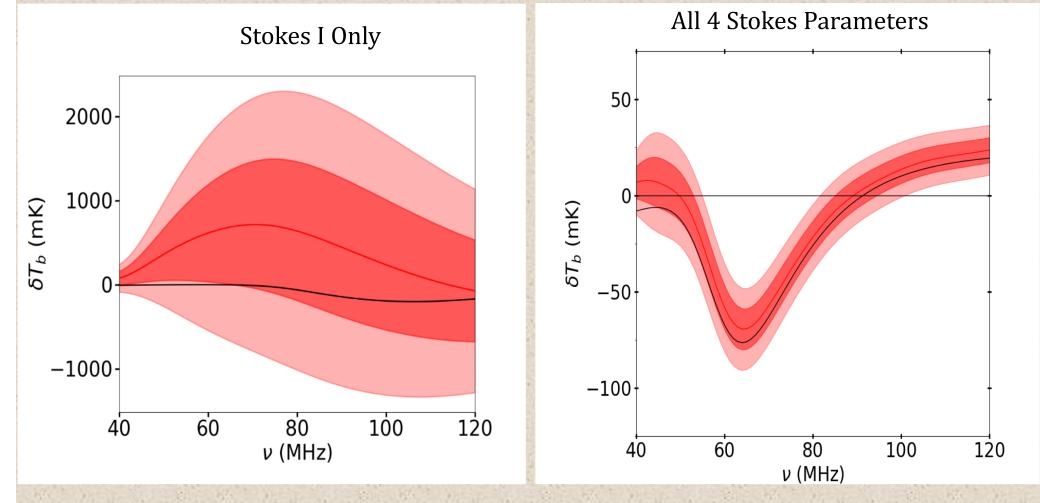
The signal training set used for our analysis was generated by running the ares code  $7 \times 105$  times within reasonable parameter bounds in order to fill the frequency band.

The top panel shows a thinned sample of that set (black curves). The SVD modes are ordered from most to least important.

The modes are normalized so that they yield 1 when divided by the noise level, squared, and summed over frequency, antenna pointing, and rotation angles about the antenna pointing.

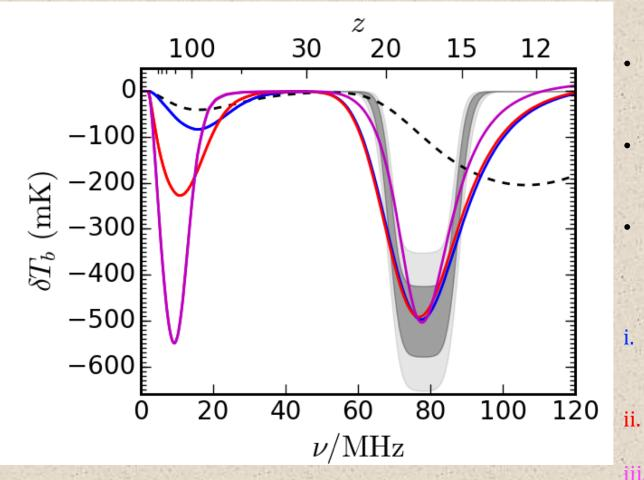
May 29, 2018

# Importance of using polarization data



May 29, 2018

# **Exploring the Dark Ages**



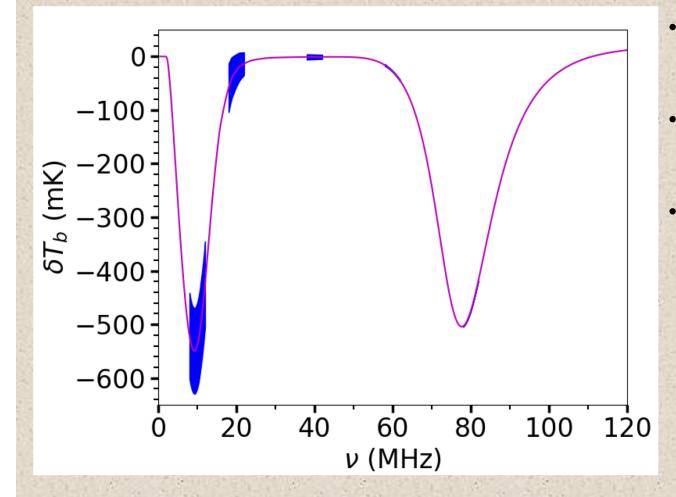
Models courtesy of Jordan Mirocha

- 68 and 95% (dark and light gray) bands: EDGES measurements of Cosmic Dawn.
- Black, dashed curve: Example of the standard astrophysical models inconsistent with EDGES results.
- EDGES results <u>require exotic physics</u> such as e.g. interactions between baryons and dark matter particles.
- <u>Beyond-standard-physics</u> models of the Dark Ages trough consistent with the EDGES Cosmic Dawn signal:
  - Blue curve: Maximum cooling rate is the adiabatic rate, but occurring earlier.
  - Red curve: Cooling rate both lower and earlier.

Magenta curve: Cooling rate not monotonically declining (i.e. there is a 'preferred epoch' of excess cooling).

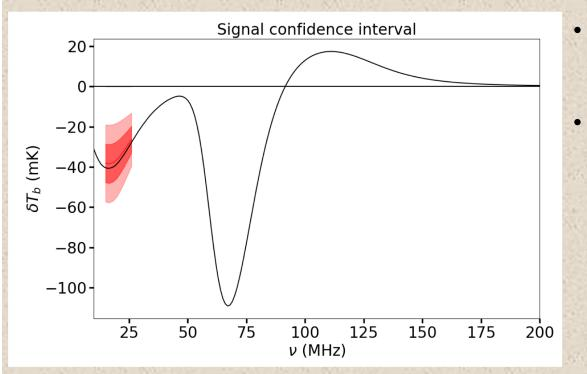
May 29, 2018

## The Dark Ages Polarimetry PathfindER (DAPPER): A Space-based SmallSat Testbed




- DAPPER would be placed in a  $50 \times 125$  km low lunar orbit.
- Operate over 4 narrow (5 MHz) bands from 10-60 MHz.
- Simulations for DAPPER using our Pattern Recognition
  Pipeline. Blue bands are 68% uncertainties.

## The Dark Ages Polarimetry PathfindER (DAPPER): A Space-based SmallSat Testbed



Simulations for DAPPER using instead a standard 21-cm model.

- Dual orthogonal 7-14-m dipole antennas deployed successfully many times (e.g., WIND/WAVES). Low noise amplifiers & dual channel
- receiver to measure all 4 Stokes parameters. Based upon FIELDS instrument to be flown on Parker Solar Probe.



Possible antenna and deployer (courtesy of S. Bale, UC-Berkeley)

May 29, 2018

# Conclusions

- A challenge of extracting the global 21-cm is the large foregrounds.
- However, unlike the foregrounds the signal is spatially uniform, has wellcharacterized spectral features, and is unpolarized.
- We benefit from these differences in our novel approach for signal extraction and physical parameter constraints, using an SVD/MCMC pipeline.
- We obtain a highly significant improvement by using a pioneering induced polarization technique. Applying this method to simulated 21-cm data sets using dual-polarized antennas, we extracted a wide variety of input signals with a 95% confidence error of  $\leq$ 30 mK.
- The CTP ground-based prototype has tentatively detected the expected dynamic polarization signal from the foreground.
- We are also working on running our pipeline on current/ongoing ground based data from EDGES and CTP.
- We are developing a SmallSat mission concept (DAPPER) to utilize both polarimetry and Pattern Recognition/Information Criteria/MCMC to detect the expected absorption features in the Global 21-cm spectrum.

# Lunar Orbital Platform-Gateway

#### **Habitat Support Vehicle**

Provides power, propulsion, communications, and breathable gases for the Deep Space Gateway

#### **EVA Module** Allows astronauts to

perform spacewalks and test advanced EVA technology

#### **Habitat Module**

Provides systems, storage, and additional volume for 4 astronauts on 30-60 day missions

#### **Cargo/Logistics Pod**

Simplified module that provides fresh supplies, crew volume, and trash disposal. Launched on SLS and ferried to Deep Space Gateway by Orion

#### **Orion Spacecraft**

Brings astronauts to and from the DSTH. Provides advanced functionality to Deep Space Gateway during crew visits

#### **Robotic Arm**

Allows for berthing and repositioning of new elements and visiting vehicles. Used during EVA to position astronauts around Deep Space Gateway