Preparing for FARSIDE: OVRO-LWA

Marin M. Anderson JPL, OVRO-LWA Project Scientist



November 30, 2020 SSERVI NESS Site Visit



Jet Propulsion Laboratory California Institute of Technology 8








SIMONS



Measuring exoplanetary and stellar radio emission is critical for understanding how both the exoplanetary magnetosphere and the surrounding space weather environment influences habitability.



Coronal mass ejections (CMEs)

Earth's Auroral Kilometric Radiation (AKR)





both the exoplanetary magnetosphere and the surrounding space weather environment influences habitability.

Coronal mass ejections (CMEs)

- Occurrence rates as a function of spectral type, age, flare activity?
- Evolution of activity and rotation
- Detections necessary for understanding high energy photon and particle environment around stars

Measuring exoplanetary and stellar radio emission is critical for understanding how

Exoplanetary radio emission

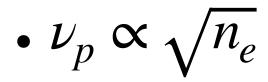
- Insight into exoplanetary dynamos, interior compositions and structure
- Are magnetospheres important for atmospheric retention?

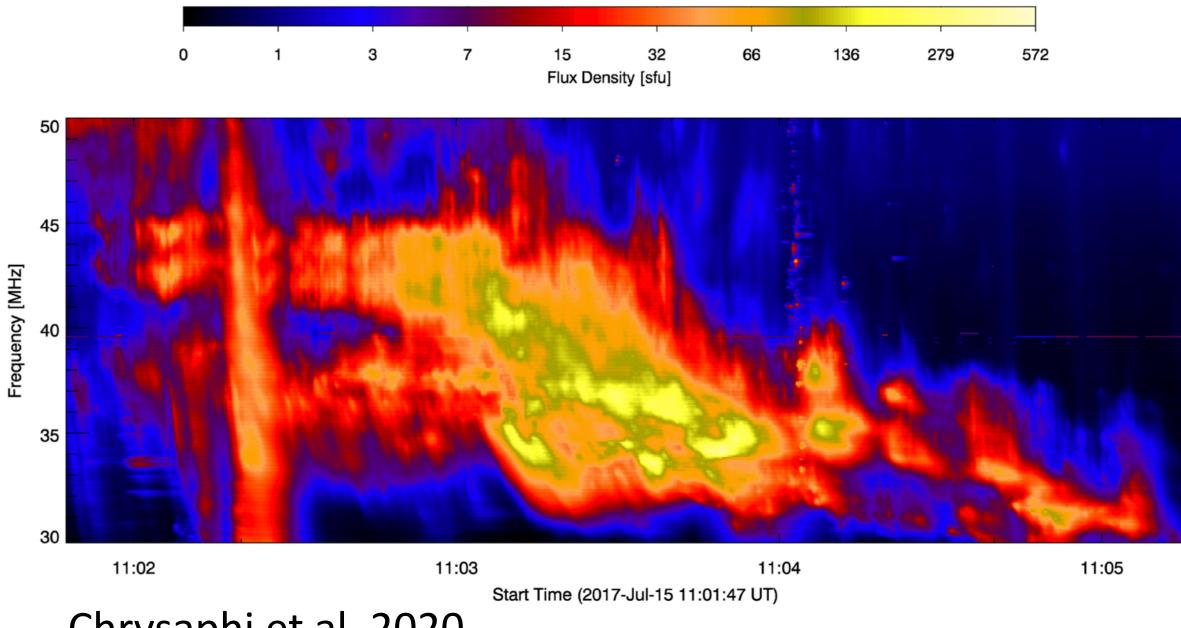




Coronal mass ejections (CMEs)

- Solar CMEs are associated with Type II radio bursts
- Langmuir waves —> plasma emission

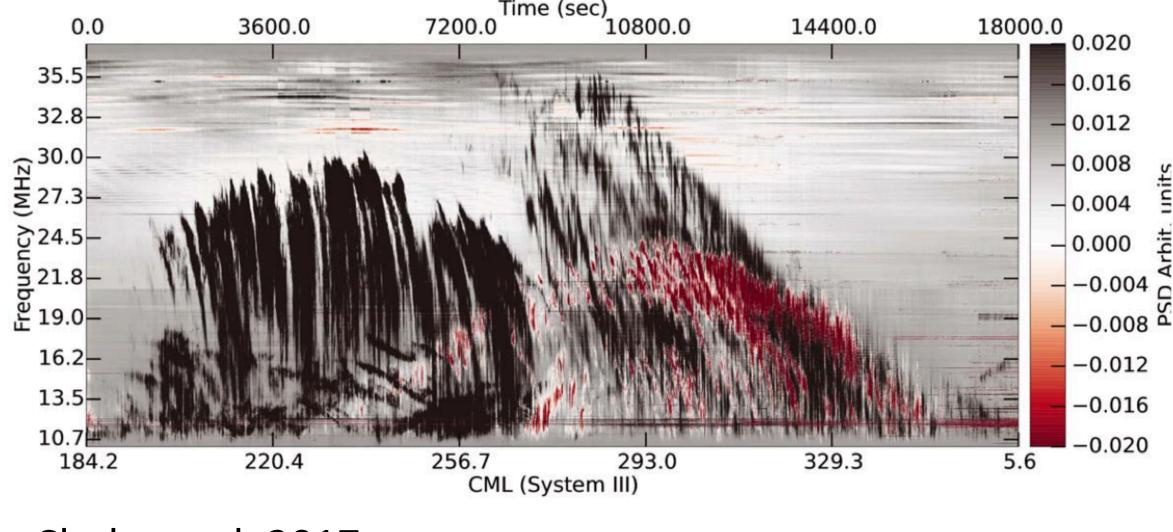




Chrysaphi et al. 2020

Exoplanetary radio emission

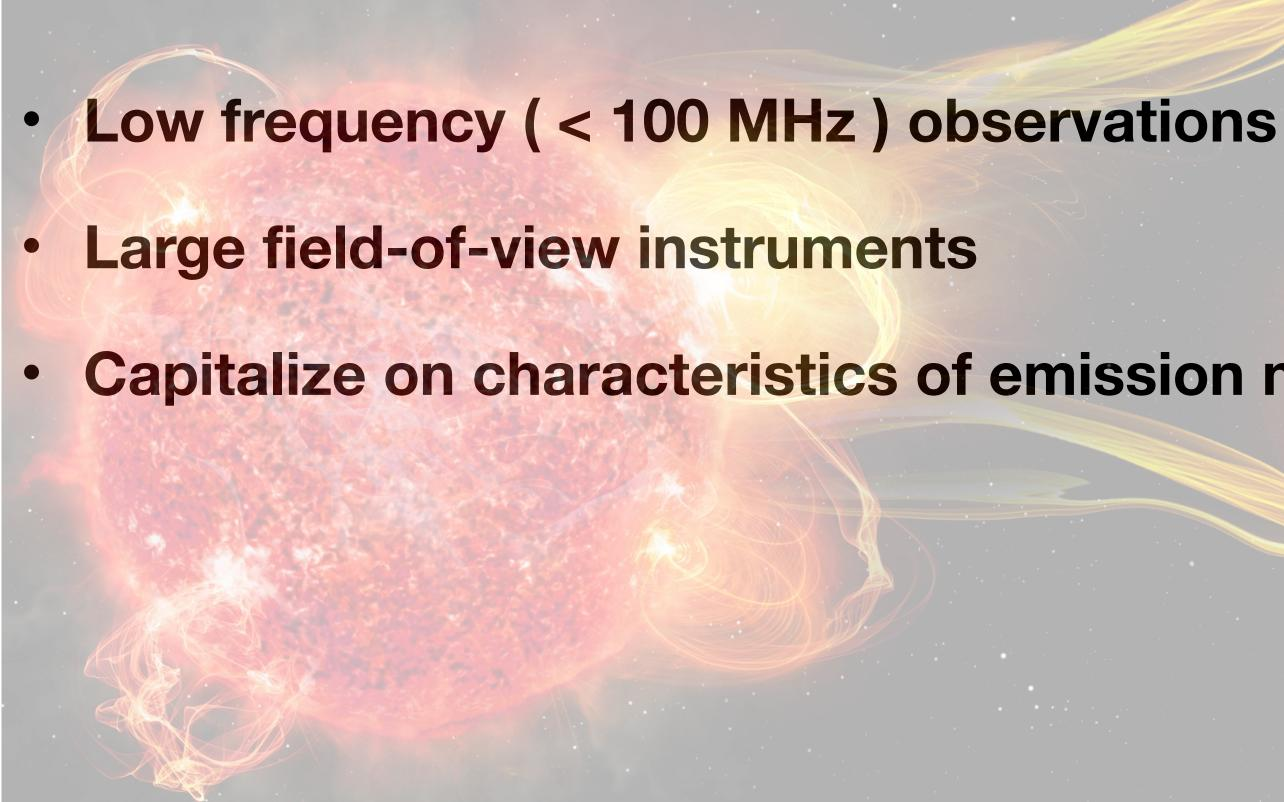
- Electron cyclotron maser emission (ECME)
- $\nu_{\rm CYC} \propto B$
- Emission is circularly polarized and beamed in a hollow cone with large opening angle along magnetic field



Clarke et al. 2017



How can we optimize the search for extrasolar space weather, and begin detecting and characterizing a wide range of systems en masse?



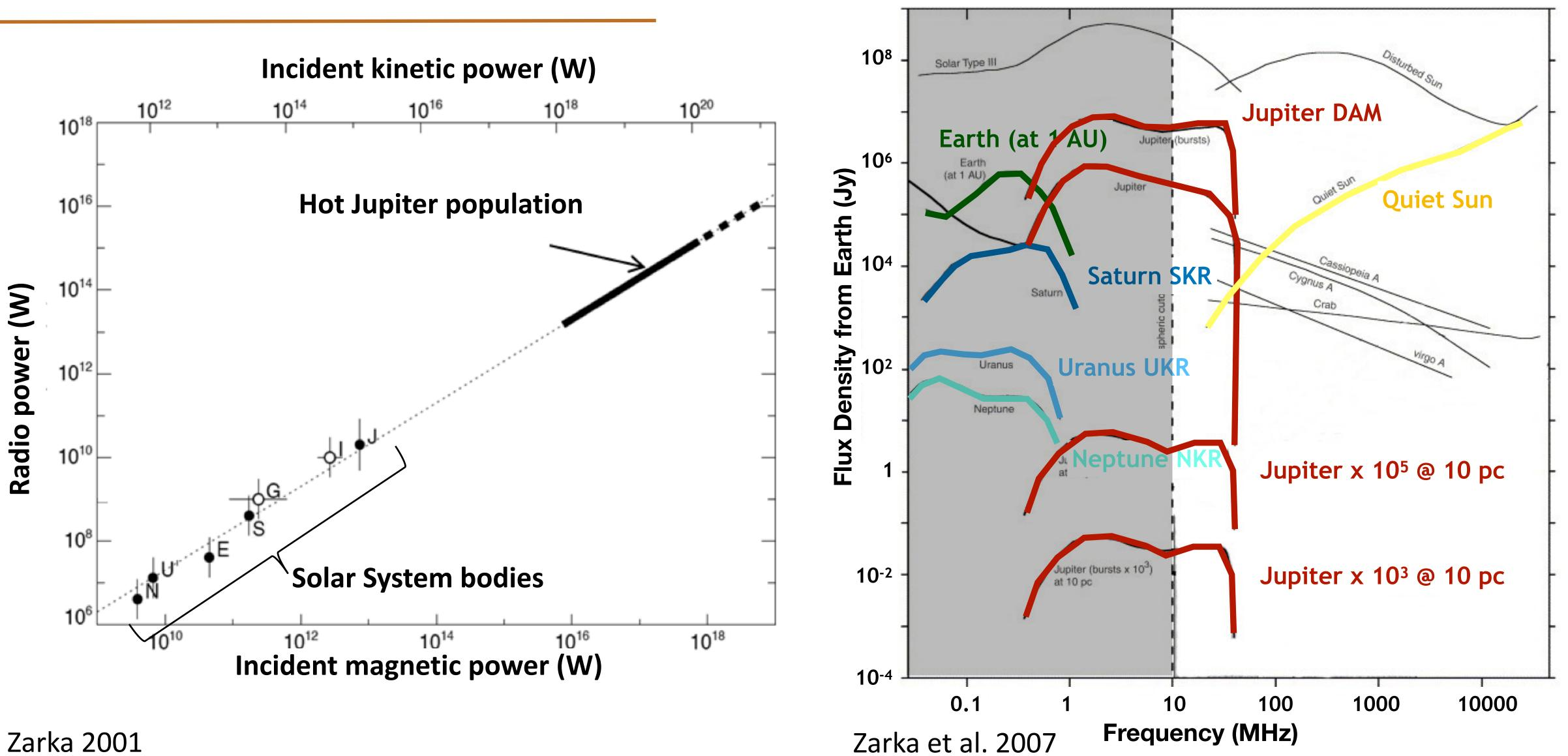
Capitalize on characteristics of emission mechanisms (Stokes V)

Image credit: C. Carter & G. Hallinan





Extrapolation from our own solar system suggests it is necessary to go below 100 MHz to directly detect exoplanetary radio emission.



Zarka 2001

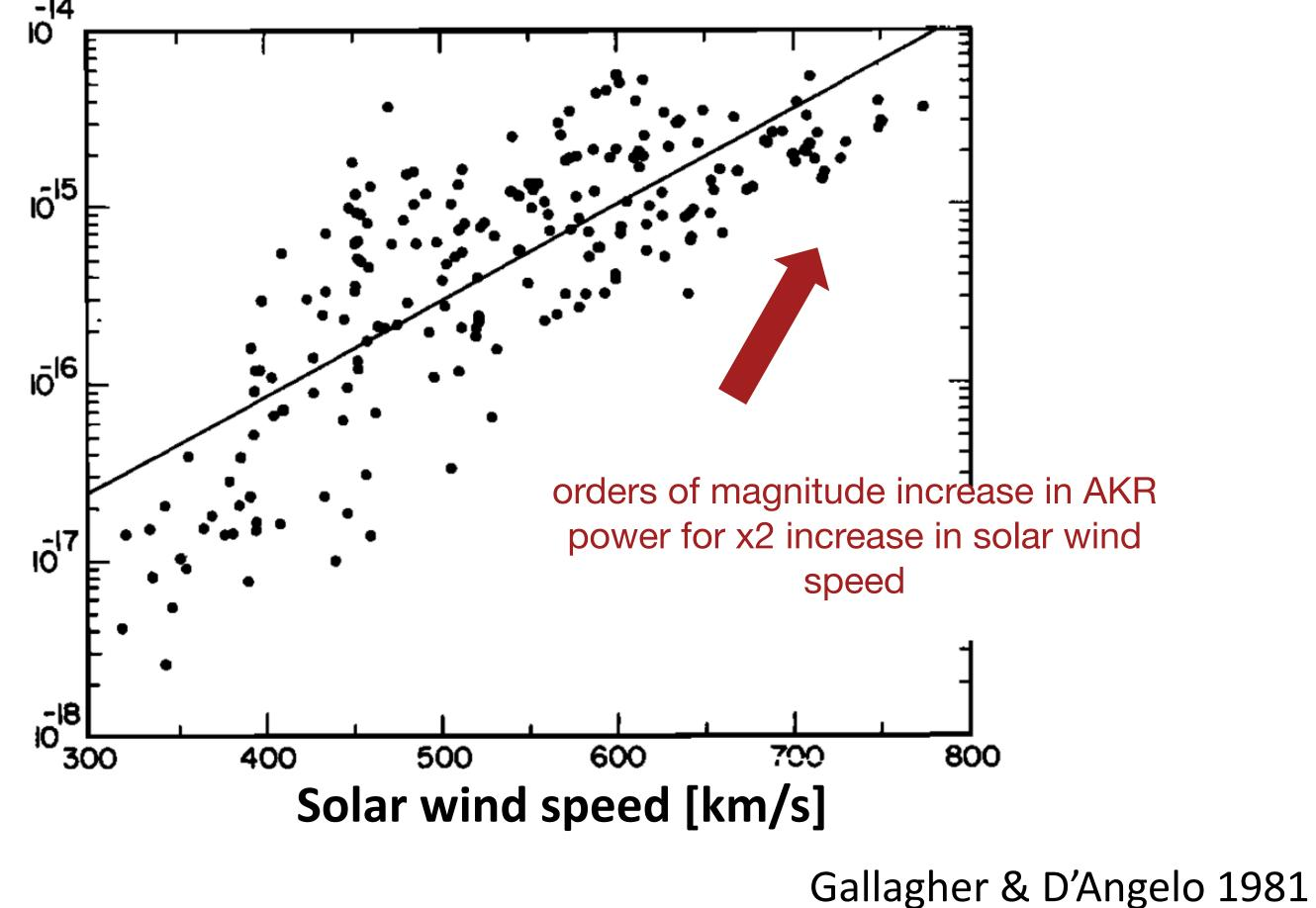




Capture a large fraction of the sky in order to simultaneously monitor a large sample of objects.

 Sensitive to rare CME-driven events that can increase the output power in exoplanetary radio emission by orders of magnitude.

-14 10 **AKR Radio Power** ю^{і5′} 6^امَا 10

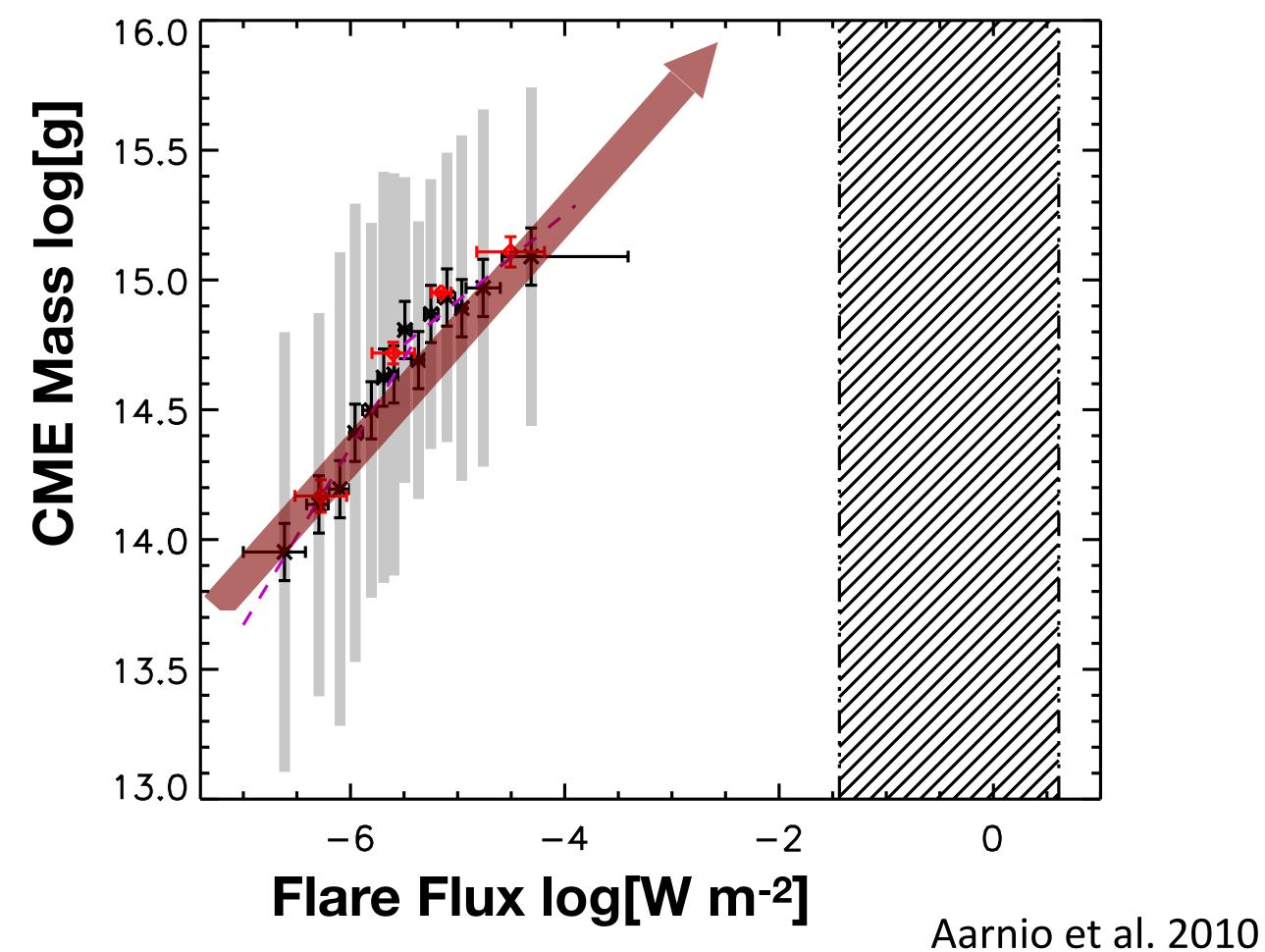


Earth's Auroral Emission



It remains an open question whether the Solar flare–CME relation can be extrapolated to higher flare energies and more magnetically active stars.





Relationship between CME mass and flare flux for the Sun



Owens Valley Radio Observatory Long Wavelength Array (OVRO-LWA)



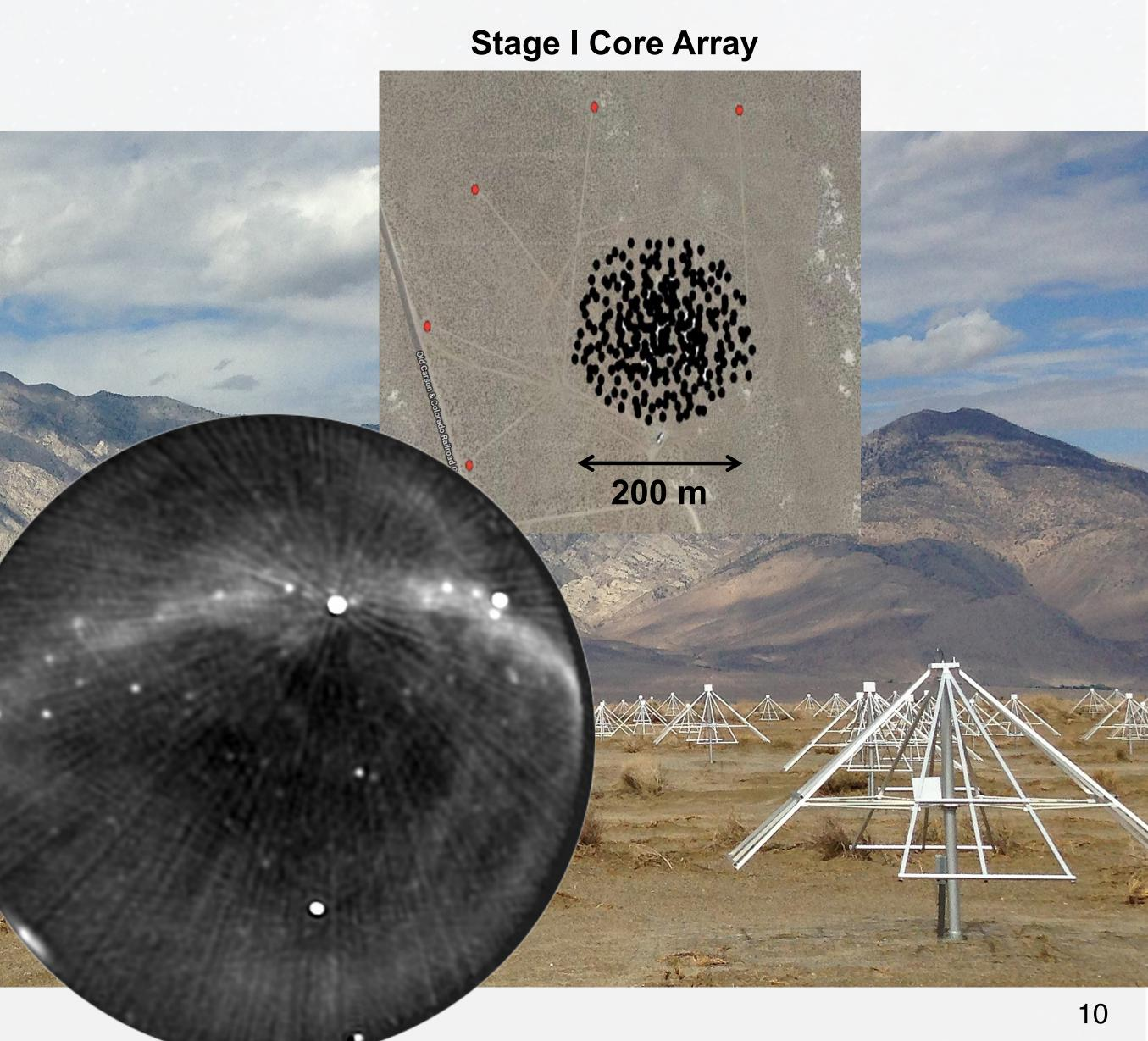






OVRO-LWA Stage I (2013–2014)


- 251 LWA crossed-dipole antennas, in 200 m diameter core
- 5 LEDA antennas total power measurements (Price+2018)
- 28-84 MHz band, 24 kHz resolution
- full cross-correlation with 512input LEDA correlator (Kocz+2015)
- 1 deg resolution




OVRO-LWA Stage II (2015–2016)

- 32 additional antennas out to 1.5 km (Long Baseline Demonstrator Array)
- RF signal transport over optical fiber
- 7 arcmin resolution at top of band
- >10,000 point sources in single
 13 s snapshot

~800 mJy snapshot sensitivity




OVRO-LWA Stage II (2015–2016)



OVRO-LWA-352 (2019–)

- Additional 64 antennas out to
 2.6 km, for a total of 352
- Complete redesign of the analog receiver boards
- Digital backend redesign, nextgen correlator (maintaining the FPGA/GPU architecture of the existing 512-input LEDA), with
 704 inputs and 70 MHz BW

 Upgraded calibration and imaging cluster, 3 PB usable storage and 4 TB RAM



Simultaneous: standard correlation mode beamforming mode (12 beams) cosmic ray detection



Extrasolar space weather monitoring with the OVRO-LWA

Triggered follow-up observations

- Data pulled from buffer in response to detection of flare
- 2 X-ray triggers from MAXI on RS CVns

AR Lac

HR 1099

- 2019-11-26 03:00-06:00 UTC
- 27.3–53.5, 56.1–85 MHz
- 43 pc, G2+K0

- 2020-02-11 22:00 01:00 UTC
- 27.3–48.3, 50.9–85 MHz
- 30 pc, K2+G5

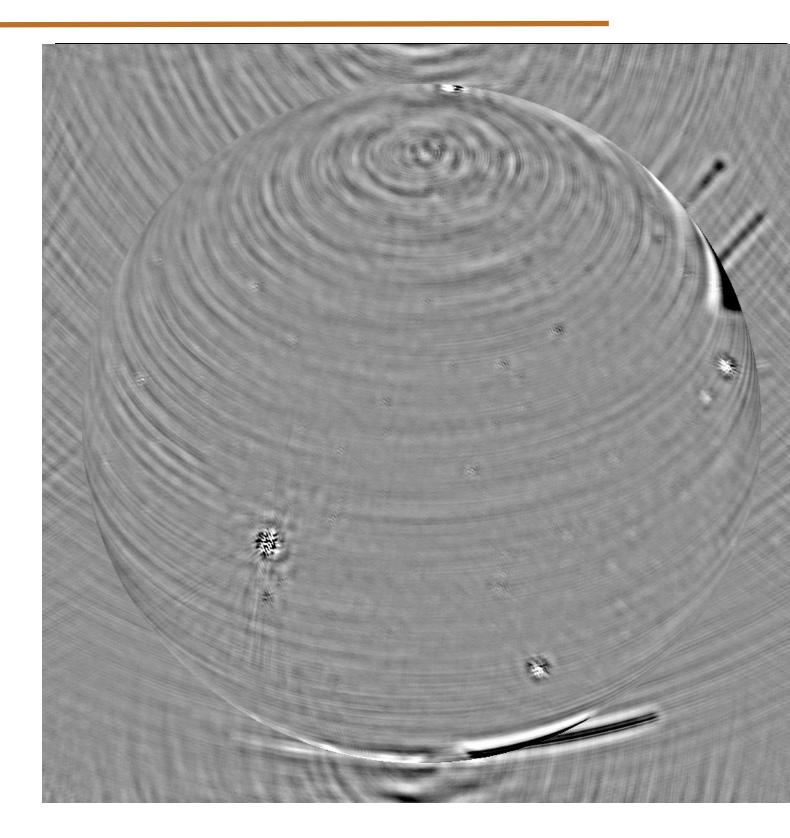
1000-hour dataset

- 1082 hours collected (mostly continuous)
- Subbands 02–07: 33–48 MHz
- Science with the 1000-hour dataset includes
 - Epsilon Eridani monitoring
 - Search for radio emission associated with **TESS** flares
 - Hot Jupiter sample
 - 25-pc sample

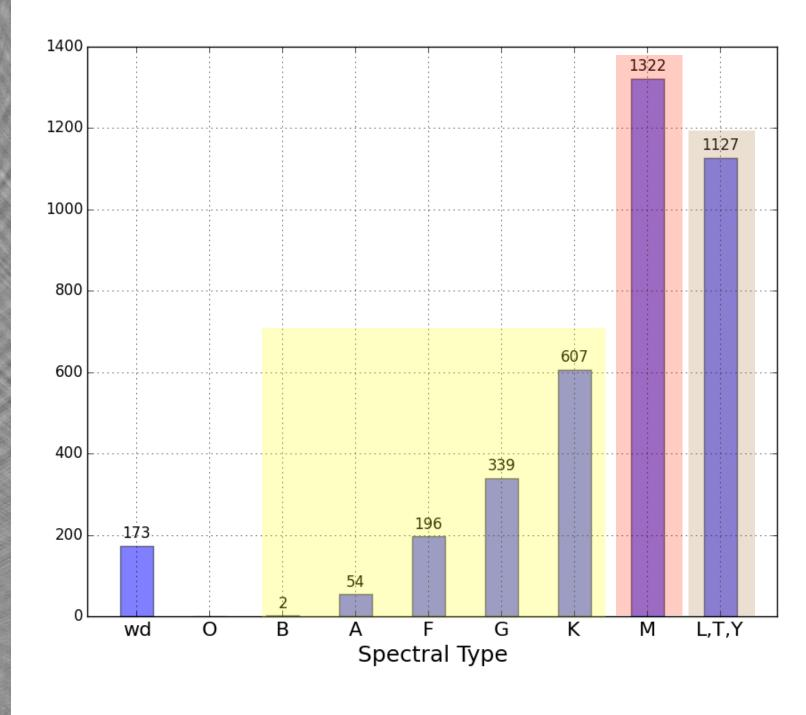




Extrasolar space weather monitoring with the OVRO-LWA



- Volume-limited sample of nearly 4000 systems.
- stellar ages and spectral types.



Search for signatures of space weather across a broad range of

