

UNIVERSITY OF COLORADO BOULDER

Sponsored Student Immigration Essentials



Agenda

- 1) Welcome to CU and ISSS
- 2) Maintaining F1 immigration Status
- 3) Resources & Reminders
- 4) Get Involved at CU
- 5) Upcoming Events
- 6) CU Boulder: Get involved!
- 7) Final Thoughts and Questions?
- 8) Head to the Lab!





Meet the Sponsored Student Services Team!

Paige Progar

Assistant Director,
International Sponsored
Student Services
Paige.Progar@Colorado.edu

Tori Hoeninghausen

International Sponsored Student Assistant Advisor

Victoria.Hoeninghausen@Colorado.edu

Ben Holubiak

Student Assistant

Hannah Graham

International Student Advisor Hannah.Graham@Colorado.edu

sponsoredadvising@colorado.edu



Meet the Sponsored Student Academic Coach



Brandy Monckton

Senior Academic Coach, International Sponsored Students

Brandy.Monckton@colorado.edu

CASE East Building

Schedule Appointments through **Buff Portal Advising**

International Student and Scholar Services (ISSS)

Sponsored Student Advising Hours

Monday, Tuesday, Friday: 12:00pm-3:00pm

Wednesday, Thursday: 10:00am-1:00pm and 2:00pm-3:00pm

Location


Center For Community (C4C), S355 2249 Willard Loop Drive

Contact Information

Email: sponsoredadvising@colorado.edu

Phone: (303) 492-8057

Web: http://www.colorado.edu/isss




Maintaining F1 immigration Status



- It is <u>YOUR</u> responsibility to maintain your immigration status.
- ISSS is available to answer questions and provide advice.

Know your resources:

- International Student and Scholar Services
- Student and Exchange Visitor Program
- Department of Homeland Security
- Customs and Border Protection
- Study in the States



1) Report your arrival to International Student & Scholar Services (ISSS)


It's a 2-step process:

- Attend an Immigration Essentials Session
- Submit Immigration Reporting Form (Online through DocuSign).
 You will:
- I am here!

- Upload your I-94 (and your dependents' I-94s)
- Enter your local Colorado address and contact information
- Read carefully and sign the Student Responsibilities
 Contract

2) Review the International Student Responsibilities Contract

- The information presented is summarized from the Student Responsibilities Contract.
- Read the full Student Responsibilities Contract to ensure you understand the information presented
 - It is attached to the back of the Immigration Reporting Session Handout Checklist.



3) Document Review

Passport



- Your passport is the legal document issued by your country of citizenship
- Your passport must always be valid:
 - at least 6 months after your date of entry
 - at least 6 months after your program ends
 - at all times while you are in the U.S.
- Renew your passport through <u>your embassy or</u> <u>your consular office in the United States</u>

3) Document Review

Visa

- Located in your passport
- Cannot renew in the U.S.
- It is okay if it expires while you are in the U.S.
- Need a valid visa at the port of entry (Canadian citizens do not need a visa).
- Exception: Travel to Canada, Mexico, or the adjacent Islands and qualify for <u>automatic visa</u> revalidation



Did you know your visa can be revoked??

Visa Revocation

- If you are arrested for a DUI (driving under the influence) your visa will be revoked.
 - Please note: As an international student studying in the U.S. you are subject to federal law, <u>NOT</u> Colorado state law
- A conviction is not required, just an arrest.
- If you exit the U.S. with a revoked visa, a new visa will be required for re-entry.
- If your visa is revoked, and you attempt to fly to /enter the U.S., you could be sent back by the airline before boarding the plane, before taking a connecting flight, or at POE.
- You may become ineligible for future benefits, such as employment.





Legal Issues

- If you experience any legal issues while you are here
 (arrests, court dates, license revocation, etc.), <u>please</u>
 <u>come see us for advising immediately so we can advise</u>
 <u>you.</u>
- Legal issues can impact your immigration status.

Port of Entry Stamp in your Passport



Date of Entry: Your date of entry should be noted on the Port of Entry stamp.

Status: Your correct status should be noted on the stamp. F-1 or J-1 for most international students.

Expiration: D/S (duration of status)

Documentation of Status in the U.S.


- Duration of Status (D/S) vs. Visa Validity
- Remember! You can lose your status!
- Keep your documents safe
- ISSS only keeps your documents for 3 years after you graduate





3) Document Review

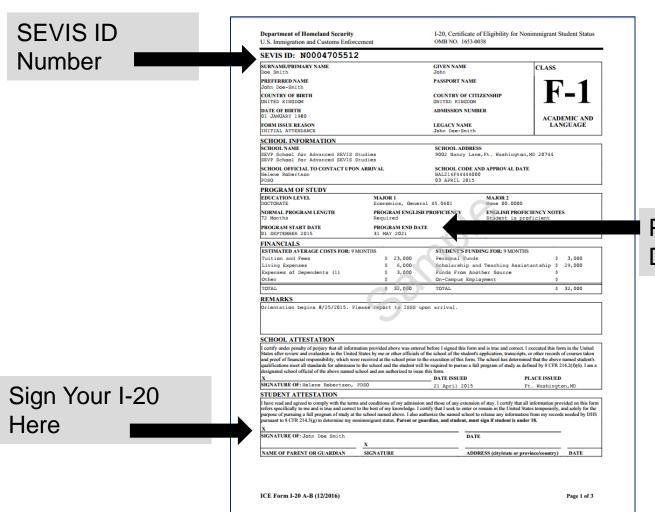
I-20 (Certificate of Eligibility)



- Needed to obtain your visa and entry to the U.S.
- Make sure your I-20 is accurate at all times.
 - If something has changed, please email sponsoredadvising@colorado.edu or see a Sponsored Student Advisor.
- Keep every I-20 you ever receive.
- The expiration date depends on when you complete your course of study.
 - If you will not complete your degree or program by the end date on your document, request an extension <u>at least one month</u> <u>before</u> the document expires.

I-20

Certificate of Eligibility for Nonimmigrant (F-1) Status



Program End Date

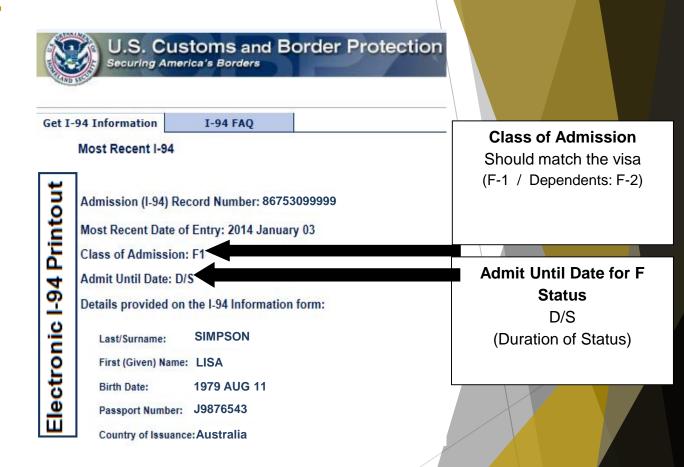




3) Document Review

I-94

- Establishes your status in the U.S. and records your arrival and departure
- Review your I-94 after <u>every</u> entry to the U.S. to ensure your information is correct
- Resources:
 - Download your I-94
 - I-94 printing instructions



Be Boulder.

4) Attend the school you are authorized to attend!





Be Boulder. International Student & Scholar Services

5) Provide an updated local Colorado address, home country address and a phone number in

Buff Portal

- Ensure both your local (U.S. address) and F1/J1 international (home country) addresses are accurate and up to date
- A P.O. Box is not acceptable
- Update your address within <u>10 days</u> of moving
- You must also keep an accurate phone number in Buff Portal





<u>Directions to Update Address in Buff</u> Portal





6) Maintain <u>full-time</u> enrollment


Undergraduate Students: 12 credit hours per semester

Graduate Students: 5 graduate credit hours per semester

- If you are taking a combination of graduate and undergraduate courses: <u>8 credit hours</u> per semester
- Registration requirements <u>may change</u> later in a program.

**Your sponsor may require additional credit hours.

Note: No more than 3 credits of distance learning credits (such as online course credits) will count towards the full-time requirement for both undergraduate and graduate students.





DO NOT DROP BELOW A FULL COURSE OF STUDY WITHOUT PRIOR APPROVAL FROM ISSS!

- It is important to be enrolled full time by the start of classes, January 13th.
- On January 30th, 2020, a hold will prevent you from dropping any courses. You will need to see a Sponsored Student Advisor if you want to drop a course.
- The hold is in place to prevent you from dropping below full time and falling out of status, as ISSS is required to terminate underenrolled students after our SEVIS reporting deadline, February 12th.
- Reduced Course Load option: F1 immigration regulations allow for a Reduced Course Load (RCL) for a few, specific medical and academic reasons. This requires prior approval from a Sponsored Student Advisor.
- Please see a Sponsored Student Advisor before taking an <u>incomplete</u>.



7) Course Types

- ➤ Your sponsor may not allow you to take online courses or courses through Continuing Education.
- Your sponsor may require you obtain pre-approval for independent study courses.
- ► It is your responsibility to make sure you comply with your sponsor's course type restrictions and requirements.
- Your sponsor asks us to report the types of classes you take.





8) Do NOT <u>work on-campus</u> for more than <u>20 hours</u> per week while school is in session

Note: On-campus employment means:

- You will be paid by CU-Boulder
 OR
- 2. You are working for a non-CU company that is **located on the CU Boulder campus** <u>AND</u> your **duties directly serve CU Boulder students** (such as working at Subway in the UMC).
 - <u>NOT</u> on-campus work: working online for a company not located on campus, driving for Uber or Lyft, or private tutoring.





9) Do NOT Work Off-Campus without authorization



- If you work off-campus without <u>PRIOR authorization</u> from a Sponsored Student Advisor, your F1 status will be terminated and you will have to depart the U.S. immediately.
 - You must receive <u>approval for</u> <u>employment from ISSS first!</u>
- You may be eligible for <u>OPT</u> and <u>CPT</u> after 2 semesters

10) Do NOT leave the U.S. without letting ISSS know



- Do not take a leave of absence or withdraw from classes (without prior authorization from ISSS)
- Before departing the U.S., it is your responsibility to notify the university and a Sponsored Student Advisor about your departure.

Taking an international trip?

Get a Travel Signature!

11) Travel Signatures

TO ATTEL THE OPERATION

- You need a travel signature on your I-20 to re-enter the U.S.
- Do not wait until the last minute! Plan ahead!

This page when properly endors certification signature is valid for		of the student to attend the same school	ol after a temporary absence from the	e United States. Each
Designated School Official	TITLE	SIGNATURE	DATE ISSUED	PLACE ISSUED
Dee So	DSO	X Dee So	05/01/2017	Boulder, CO
		x		

^{**}A Sponsored Student Advisor will sign on page 2 of your I-20.





12) If you want to transfer to another school, follow the immigration transfer procedures

- Complete the <u>SEVIS Record Transfer-Out Request</u> and provide ISSS with a copy of your proof of admission to the new school.
- You must ask a Sponsored Student Advisor to transfer your SEVIS record.





13) One semester before you graduate, come see a Sponsored Student Advisor so we can help you with your immigration options!




14) Observe the grace period upon completion of studies

60 days for F1 students

What is a "grace period"?

- After successfully completing your academic program at CU Boulder, you may remain in the U.S. for 60 days to finalize your next steps.
- If you **do not complete** your degree, you will **not** receive the grace period.
- After completing/terminating program, you can no longer enter the U.S. in F1 status using your completed I-20.





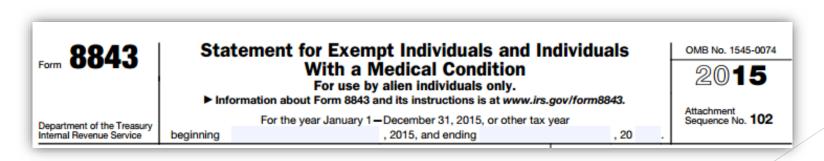
International Student & Scholar Services
UNIVERSITY OF COLURADO BOULDER

Resources & Reminders



15) Tax Return Obligation

- File a tax return with the U.S. Internal Revenue Service (IRS) by April 15th.
- This tax obligation is <u>required</u> for every international individual <u>EVERY</u> year, regardless if you work/earn money in the U.S. or not.
- ISSS and your Sponsored Student Advisor cannot provide tax advice or a tax software program.
- You can consult the IRS, a commercial tax preparer, or use one of the tax software programs created especially for international students.
 - Do <u>NOT</u> use TurboTax; it does not work for international students.







16) Social Security Number (SSN)

- ► A SSN is a unique number assigned to you. Keep it somewhere secure and safe!
- ▶ Do not share your Social Security Number with ANYONE other than your employer (for payment) and your bank!
- You do not need (and are not eligible for) a SSN unless you have a job.
 - ➤ You **DO NOT** need to have a SSN to **apply** for a job or to start a job in the U.S. (as long as you have proper authorization).
 - You <u>DO</u> need to have a SSN to be <u>paid</u> by an employer in the U.S.
 - You <u>DO</u> need a job offer letter to apply for a SSN.

Additional information about applying for a SSN



Want to access money???

17) Open a Bank Account

Here are some banks that <u>DO</u>
<u>NOT</u>require
SSN:







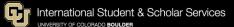




Most banks, including Elevations Credit Union, require an SSN:








18) Waive CU Health Insurance

- The deadline to waive CU Health Insurance is
 February 5th, 2020. Waiving after this date
 puts you at risk of accruing late finance
 charges. The final date to waive is February
 19th, 2020. Your Sponsor cannot waive it for
 you!
- If you do not waive your insurance you will have to pay the \$1,874 fee yourself.
- Your sponsor is providing your health insurance (except for SCO students), therefore you must waive the University health insurance policy again every Fall semester.



Questions?
Call the Student Health
Plans Office 303-492-5107
or visit Wardenburg.

Can I use CU Medical Services on my insurance?

➤ Yes

► Health Services has changed their policy and will now bill *all* insurance companies directly.

OR

➤ You may purchase the BuffCare plan on top of your sponsor given insurance for \$225. BuffCare covers out-of-pocket expenses for oncampus care including co-pays, co-insurance and deductible costs.

19) Submit Immunization Records to CU Medical Services at Wardenburg

- ➤ You must provide proof of immunization to CU Medical Services by **February 19**th, **2020**.
- ▶ If you do not meet this deadline, you will be assessed \$25 late penalty and you will not be allowed to register for classes.
- ► You can find out more information about this at: <u>CU</u> <u>Medical Services: New Student Information</u>.



20) FERPA Release and Transcript Release

► In order for us to provide your sponsor with the information they need about you, you must sign a FERPA Release form online in myCUinfo and a paper Transcript Release Form.

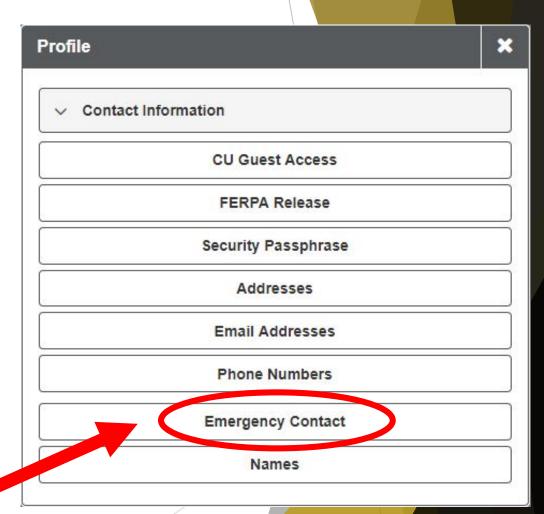






21) Emergency Contacts

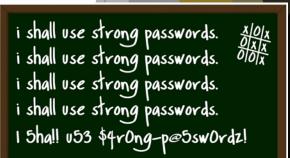
- ➤ You will be required to add at least one emergency contact before you are allowed to enroll in classes each semester
- ▶ ISSS recommends adding several contacts
- ▶ Please note: the University can <u>only</u> contact the people you list as your emergency contact and cannot provide information to anyone else – even if they ask.
- ▶ In addition to your family, consider adding someone in the U.S. such as your sponsor and/or your roommates and good friends.



22) Security Passphrase

- ► If you call ISSS and talk to a Sponsored Student Advisor on the phone, the advisor will ask you to give your security passphrase in order to confirm your identity.
- ➤ Your sponsor does not need to know your security passphrase, it is for your use when calling a campus office.
- ► <u>Set your Security Passphrase</u> up through Buff Portal.





23) Confirm 3rd Party Billing has a current copy of your Financial Guarantee from your Sponsor

- ► Spring 2020 Tuition is due **February 5th, 2020**
- ▶ Before February 5th, you should email 3rd Party Billing (3rdparty@colorado.edu) to make sure your sponsor has sent them a current Financial Guarantee to avoid having to pay late and finance charges.
- ► It is your responsibility to make sure the Bursar always has an updated financial guarantee.
- ► Check your account in Buff Portal and make sure your tuition gets paid.
- Check your account every month for unpaid fees -- Optional fees are not paid by sponsor
 - ▶ Financial holds prevent transcripts from being sent to sponsor.



Questions about your bill?



Visit the Bursars office or bursar.colorado.edu

Sponsored students:

Email: 3rdparty@colorado.edu

Call: 303-492-7496

Visit: Regent Hall

Bursar's Office in Regent Hall

 If you still have questions we can help you - please contact ISSS Sponsored Student Advisors.

24) Get a Buff OneCard

- If you live off campus you can get your Buff OneCard at the ID Card Office.
 - Bring your passport or other form of identification and student ID number.

Buff OneCard Office:

Center for Community N180 Office hours: 8am-5pm Monday-Friday If you are a first year student living in the residence halls, you will receive your Buff OneCard at your residence hall when you check in.



It's an essential part of being a student at CU!

Stay in the loop!

25) Access your CU e-mail

- <u>Firstname.lastname@colorado.edu</u> or your <u>identikey@colorado.edu</u>
- Accessed through gmail.com
- Check your CU email <u>daily</u>, even when you are in your home country on vacation! You are responsible for information emailed to you at this account, be sure to read all official emails!
- Avoid forwarding your CU email to too many different accounts





Stay in the loop!

26) Pay attention to emails and alerts from isss@Colorado.edu or sponsoredadvising@Colorado.edu

- ▶ Please be sure to read these emails right away. They will help you avoid problems with your immigration status.
- ➤ Your @colorado.edu email address will be automatically subscribed to this list.



Want to know about social events and immigration updates?

27) Look out for the monthly ISSS Newsletter

- ► The ISSS Newsletter is emailed to all international students and scholars usually on the first Tuesday every month.
- ► The ISSS Newsletter includes articles about fun activities, interesting information and other critical immigration updates.
- ➤ You can also submit content to share with the international community!



Here's to a busy, energizing, and productive August!

28) Add a phone number for CU's Boulder Alert System

- ▶ Receive email and/or text message alerts about potential emergencies or weather closings on campus.
- You are automatically registered using your @colorado.edu email address once you become an active student.
 - ➤ You will be prompted to add a phone number during course registration periods and update as needed in you Buff Portal.

How to find information in an emergency



On your mobile device—Watch for text or email alerts in the case of a campus closure or if there is a threat to personal safety.



On the Web—Visit www.colorado.edu for detailed campus closure and emergency information and updates.



On the phone—Call the campus info line at 303-492-INFO (4636) for recorded information and updates relating to campus alerts.



By e-mail—Check your official university email after an emergency for support and resource information.

On social media—Like CU-Boulder on Facebook and follow @cuboulder and @cuboulderalerts on Twitter.

29) Register your laptop and bicycle with the CU Police

- ► Register your laptop with CU Police.
 - ▶ Bring your laptop to one of the registration sites so that the computer can be marked with a tamper-resistant sticker.
- ► Register your bicycle with CU Police.
 - ➤ To register your bicycle fill out the online google forum or bring your bike to one of the CU Bike Stations (located by the UMC and Folsom Field).






31) Take the Community Equity Training Online & the Effective Bystander Intervention Skills Training

- 2 Trainings required for all undergraduate students:
 - 1. The Community Equity Training in D2L
 - 2. Effective Bystander Intervention Skills Training
 - Attend within the first three weeks of the semester and <u>sign up for the</u>
 <u>Effective Bystander Intervention Skills Training</u> in advance!
 - If you have questions or concerns, please contact the Office of Institutional Equity and Compliance.
- Note: If you do not to complete these trainings, there will be a hold on your account that will prevent future class registration and have possible consequences for your immigration status.

32) Driver's License

- You should take driving lessons if you do not already have a driver's license in your home country.
- Before taking a driving test, it is a good idea to review the driver's manual online.



33) Parking on Campus

- ► There is no free parking on campus. Make sure you pay the hourly fees to avoid an expensive parking ticket.
- ▶ If you park more than a few times a month, it may be cost effective to buy a <u>Student Parking Permit</u>.
- ► Your sponsor will not pay for parking tickets.

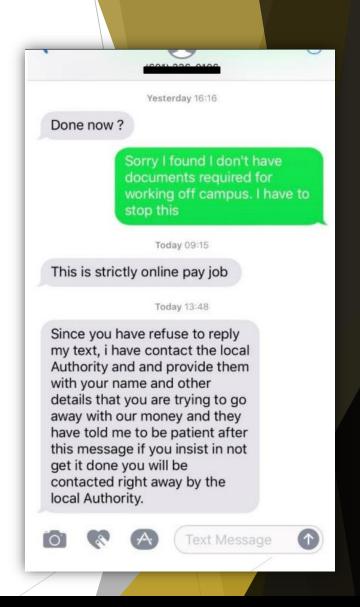




34) Scam Warning

Scammers will:

- ► Pose as bank/ government/ immigration officials, or potential employers.
- Claim false problems with your immigration record or account
- Demand money or account information immediately
- ► Threaten with arrest or account closure
- ▶ Please also be careful when shopping online for things such as cars, pets, and other expensive items.



What to do if a scammer calls you:

- ► Hang up!
- ▶ Do not provide any personal information
- Do not provide any payment
- ► Legitimate banks/ government/ immigration officers and potential employers will <u>never</u>:
 - ▶ call you to ask for account info or payment over the phone
 - call you to discuss an immediate deportation or arrest
 - ▶ threaten you

Remember the 3 R's:

- 1. Recognize
 - 2. Refuse
 - 3. Report



What to do if a scammer calls you:

Reporting Scams

In addition to reporting a scam to the local police department, you can also report a scam to the following offices:

Colorado Attorney General's Office

You may want to contact the following offices to seek additional support or assistance

All offices are located at CU Boulder:

- OVA
- CAPS
- CUPD



ISSS Programs

Location: C4C, Room S355

Programs we offer

- Peer Mentor Program
- Excursions
- International Festival
- CU International Club
 - International Coffee Hour









International Peer Mentor Program



- Get matched with an International Student Peer Mentor
- ► FREE social activities
- Peer Mentor Program Website



Excursions

- ► Hikes & outdoor adventures
- Sporting events
- ▶ Cultural events
- http://www.colorado.edu/isss/events















International Festival Committee



Central Africa

- International Festival
- Booths, performances and food samples
- Interest meetings: January 27th, 28th: 4-5PM C4C S350
- https://www.colorado.edu/ev ent/ifest/

CU International Club

INTERNATIONAL COFFEE HOUR

Time: Friday afternoons 4:00-5:30pm Location: UMC across from the UMC Grill



Facebook.com/Cuinternational

@CuinternationalClub

y @Cuinternationa

Website: InternationalCu.com Office: C4C - S336E



International Coffee Hour

When: Fridays 4 - 5:30 pm

Where: UMC Grill

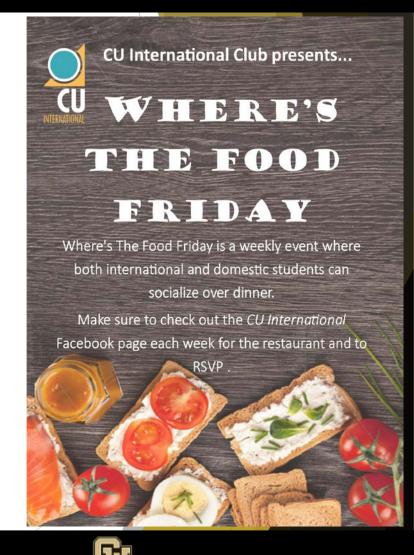
Where's The Food Friday?

When: Fridays after Coffee Hour

Where: Varies

Facebook.com/cuinternational

internationalcu.com







International Events on Campus

Like the ISSS Facebook page:

https://www.facebook.com/ISSSCU



Snapchat
ADD US! CUSpnsrdStdnt



Instagram


https://www.instagram.com/isss.cu








CU Boulder: Get Involved! Student Groups













See them all <u>here!</u>









Mark your calendars.....

Upcoming Events!





Upcoming Events

1st International Coffee Hour

January 17th from 4-5:30pm in the UMC Alfred Packer Grill

Pizza & Perspectives – United Kingdom

January 29th from 11:30am to 12:30pm in UMC 247

International Festival (IFest) Interest Meetings

January 27th, 28th: 4:00-5:00PM C4C S350

Sponsored Student Reception

January 30th, at 5:00pm in the Old Main Heritage Center

Rocky Mountain National Park Snowshoeing Trip w/ Rec Center

February 2nd, February 12th

CPT Workshop

February 15th, at 3:00-4:30pm

International Festival

April 12th, 2:00-7:00pm at the UMC








Sponsored Student Reception

- January 30, 2020 in the Old Main Heritage
 Center from 5pm 7pm
- Academic advisors are invited to talk briefly and answer questions.
- Includes a FREE halal meal!
- Required for all incoming Sponsored Students





All Students: Check with your home department, school or college for required orientation information.


Stay Tuned...


















Stay Connected! Follow us!





CUSpnsrdStdnt &

ISSS CU Boulder

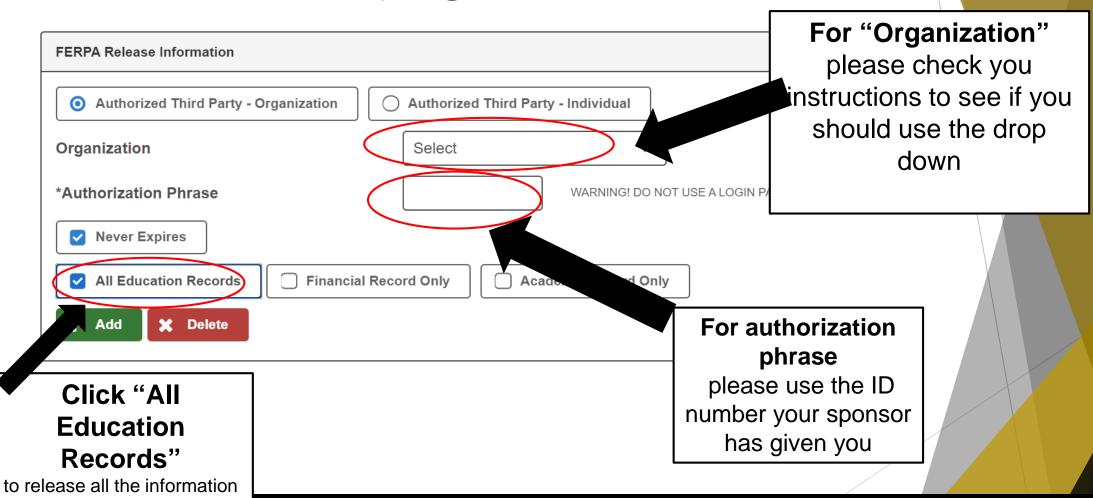


Next we will be heading to the lab to do a FERPA Release Online...

PLEASE FOLLOW THE HANDOUT CLOSELY




The release will look like this...



B

your sponsor needs (this does not include CU Medicial Services)

Now please fill out the Transcript Release Form



Be Boulder.

Example of a Completed Check-off Sheet (on the back of the Transcript Release Form)

Sponsored Student Information Release Check-off Sheet

A. Please complete the section below with your scholarship information: Please provide the ID number given to you by your scholarship sponsor and use this number as your password for your Online Information Release:



Please write the name and contact information of your academic advisor from your scholarship sponsor's office:

Advisor's name Joan Smith

Advisor's email address 'Joan, Smith & Spensor, com

Advisor's phone number 500 555

- As you complete each of the steps below, please ask Paige, Hannah, or Rachel to review it and <u>stamp</u> this form. <u>Be sure to turn in the completed</u> <u>and stamped form to us before you leave.</u>
- 1. Completed Transcript Release form (the other side of this sheet)




2. Created a Security Passphrase (in the computer lab)



3. Completed an Online Information Release form (in the computer lab)



Make sure you have all three boxes stamped by Paige, Tori, or Ben before you leave!



Final Thoughts & Questions?

Let's go to the lab!





International Student & Scholar Services

UNIVERSITY OF COLORADO BOULDER