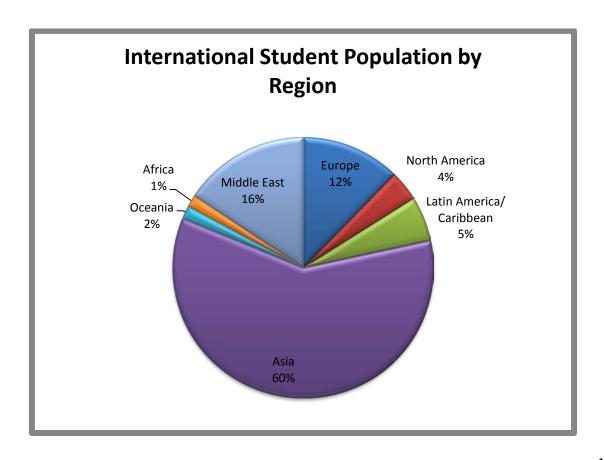
Statistical Summary of International Student Enrollment

Fall 2012

A total of 1,674 international students from 83 different countries were enrolled at the University of Colorado at Boulder for the Fall 2012 semester. Of those students, 1,643 are degree-seeking, while 31 are Science Without Borders (non-degree seeking) students. The following is a statistical summary of international student enrollment.

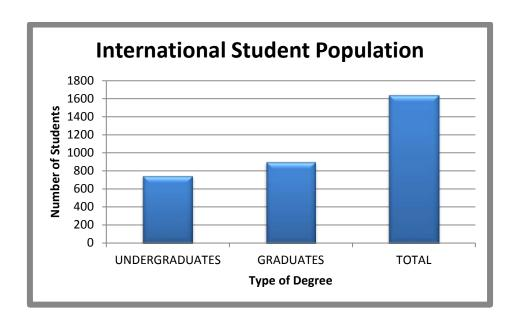
1) Where CU-Boulder international students come from, by region:

REGION	STUDENTS	% of TOTAL
Europe	203	12.36%
Africa	24	1.46%
Asia	979	59.59%
North America	63	3.83%
Latin America/ Caribbean	90	5.48%
Oceania	26	1.58%
Middle East	258	15.70%
TOTAL	1,643	100.0%



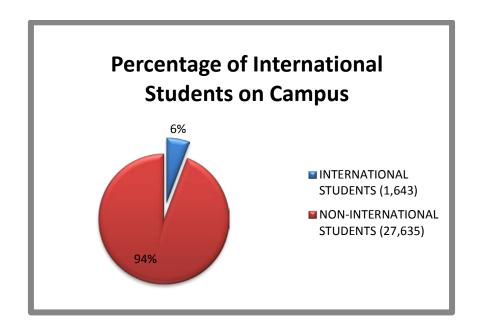
2) Total numbers of international undergraduate and graduate students at CU:

UNDERGRADUATES	GRADUATES	TOTAL
744	899	1,643



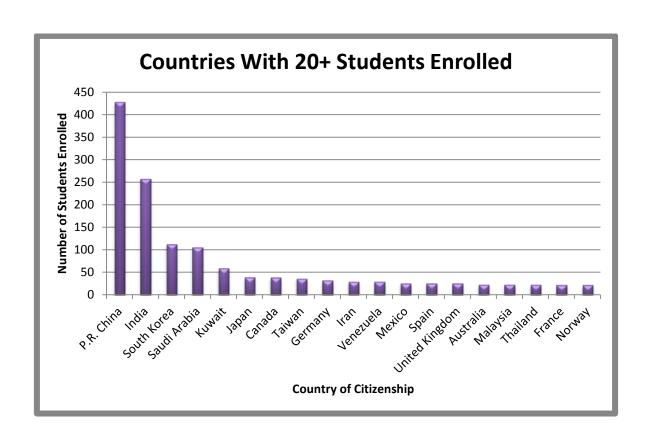
3) Percentage of CU-Boulder students who are international:

INTERNATIONAL STUDENTS	NON-INTERNATIONAL STUDENTS	TOTAL
1,643	27,635	29,278
5.61%	94.39%	100.00%



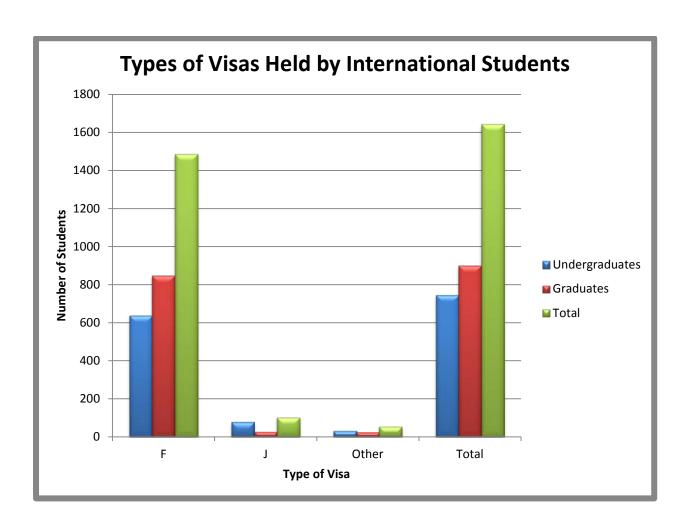
4) Countries with 20 or more students enrolled at CU:

COUNTRY OF CITIZENSHIP	STUDENTS ENROLLED
P.R. China	428
India	257
South Korea	113
Saudi Arabia	105
Kuwait	59
Japan	39
Canada	38
Taiwan	36
Germany	31
Iran	29
Venezuela	29
Mexico	25
Spain	25
United Kingdom	25
Australia	23
Malaysia	23
Thailand	22
France	21
Norway	21



5) Types of visas held by international students at CU-Boulder:

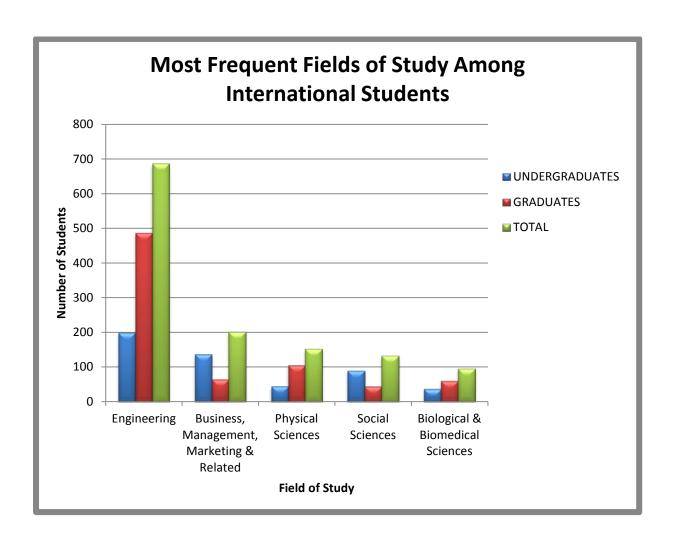
	F	J	Other	Total
Undergraduates	638	76	30	744
Graduates	849	26	24	899
Total	1,487	102	54	1,643



6) International students' fields of study at CU-Boulder:

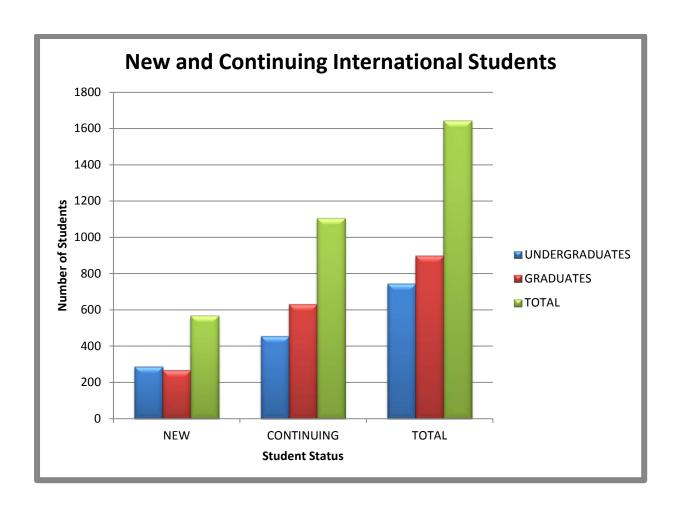
FIELD OF STUDY	UNDERGRADUATES	GRADUATES	TOTAL
Architecture & Related Services	12	0	12
Area, Ethnic, Cultural & Gender Studies	2	0	2
Biological & Biomedical Sciences	36	60	96
Business, Management, Marketing & Related	137	64	201
Communication, Journalism, & Related	25	12	37
Education	1	5	6
Engineering	200	487	687
English Language & Literature/Letters	7	5	12
Foreign Languages, Literatures & Linguistics	2	57	59
Health Professions & Related	4	2	6
Legal Professions & Studies	0	4	4
Mathematics & Statistics	21	19	40
Multi/Interdisciplinary Studies	0	4	4
Natural Resources and Conservation	8	2	10
Parks, Recreation, Leisure & Fitness Studies	12	0	12
Philosophy & Religious Studies	3	1	4
Physical Sciences	45	106	151
Psychology	25	1	26
Social Sciences	89	44	133
Undeclared	104	0	104
Visual & Performing Arts	11	26	37
TOTAL	744	899	1,643

MOST FREQUENT FIELDS OF STUDY AMONG INTERNATIONAL STUDENTS					
FIELD OF STUDY	UNDERGRADUATES	GRADUATES	TOTAL		
Engineering	200	487	687		
Business, Management, Marketing & Related	137	64	201		
Physical Sciences	45	106	151		
Social Sciences	89	44	133		
Biological & Biomedical Sciences	36	60	96		



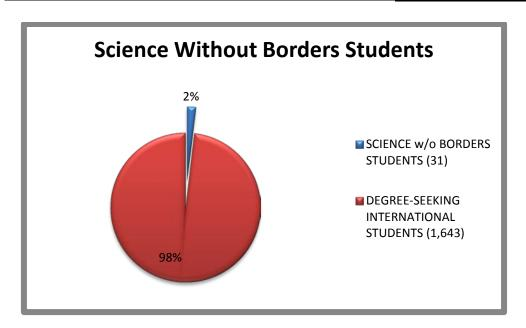
7) International students' CU-Boulder statuses:

	NEW	CONTINUING	TOTAL
UNDERGRADUATES	288	456	744
GRADUATES	268	631	899
TOTAL	556	1,087	1,643



8) Science Without Borders students at CU-Boulder:

NON-DEGREE SCIENCE w/o BORDERS STUDENTS	DEGREE-SEEKING INTERNATIONAL STUDENTS	TOTAL
31	1,643	1,674



SCIENCE w/o BORDERS STUDENT STATUSES			
NEW STUDENTS CONTINUING STUDENTS TOTAL			
12	19	31	

