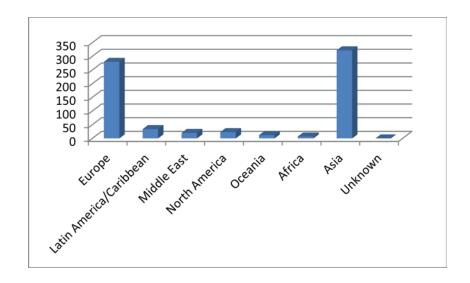
# 2010-2011 INTERNATIONAL SCHOLAR STATISTICS

A total of 698 international scholars (postdocs, researchers, faculty) from 63 countries participated in either teaching or research at the University of Colorado at Boulder for the 2010-2011 year.

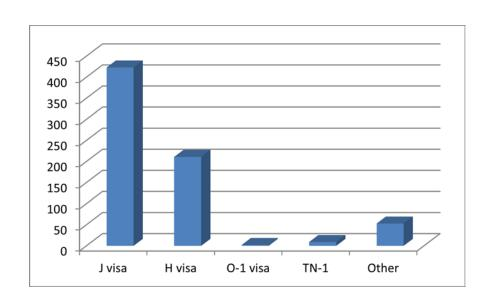
# 1) REGIONS WHERE THEY COME FROM:

| Europe                  | 280 |
|-------------------------|-----|
| Latin America/Caribbean | 34  |
| Middle East             | 20  |
| North America           | 23  |
| Oceania                 | 12  |
| Africa                  | 7   |
| Asia                    | 322 |
| Unknown                 | 0   |
| TOTAL                   | 698 |



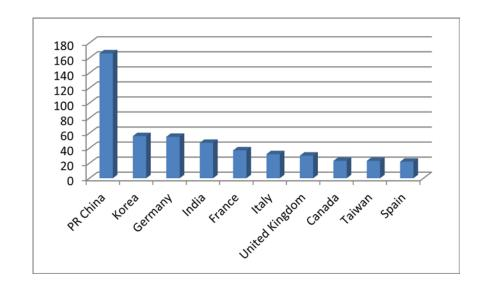
### 2) VISA CATEGORIES HELD BY SCHOLARS:

| J visa   | 423 |
|----------|-----|
| H visa   | 211 |
| O-1 visa | 2   |
| TN-1     | 9   |
| Other    | 53  |
|          |     |



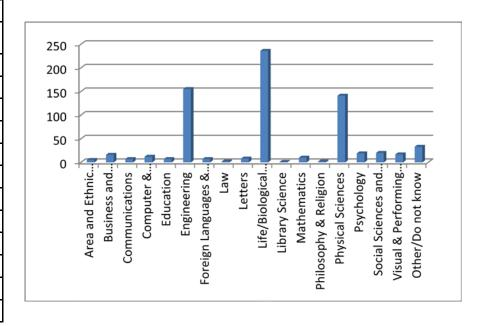
### 3) COUNTRIES WITH MORE THAN 20 SCHOLARS REPRESENTED:

| PR China          | 166 |
|-------------------|-----|
| Korea             | 56  |
| Germany           | 55  |
| India             | 47  |
| France            | 37  |
| Italy             | 32  |
| United<br>Kingdom | 30  |
| Canada            | 23  |
| Taiwan            | 23  |
| Spain             | 22  |



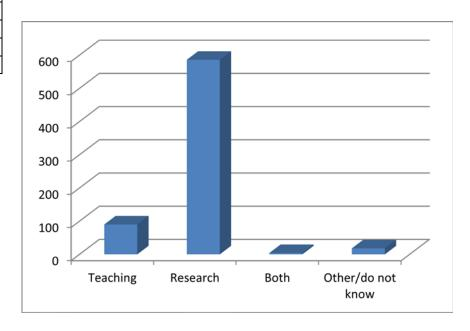
# 4) SCHOLAR FIELDS OF SPECIALIZATION:

| Area and Ethnic Studies         | 5   |
|---------------------------------|-----|
| Business and Management         | 16  |
| Communications                  | 7   |
| Computer & Information Sciences | 12  |
| Education                       | 7   |
| Engineering                     | 155 |
| Foreign Languages & Literature  | 7   |
| Law                             | 2   |
| Letters                         | 8   |
| Life/Biological Sciences        | 236 |
| Library Science                 | 1   |
| Mathematics                     | 10  |
| Philosophy & Religion           | 2   |
| Physical Sciences               | 141 |
| Psychology                      | 19  |
| Social Sciences and History     | 20  |
| Visual & Performing Arts        | 17  |
| Other/Do not know               | 33  |
| TOTAL                           | 689 |



### 5) PRIMARY FUNCTION AT CU, TEACHING OR RESEARCH:

| Teaching          | 90  |
|-------------------|-----|
| Research          | 586 |
| Both              | 4   |
| Other/do not know | 18  |
| TOTAL             | 698 |



### 6) TRENDS IN CU BOULDER SCHOLAR PARTICIPATION FROM 1993 TO 2010:

