CFD ANALYSIS OF THE CORK-PHENOLIC HEAT SHIELD OF A REENTRY CUBESAT IN ARC-JET CONDITIONS INCLUDING ABLATION AND PYROLYSIS

15th International Planetary Probe Workshop 14/06/2018

Ata Onur Başkaya¹

A. Turchi¹, G. Bellas-Chatzigeorgis¹, P. F. Barbante², T. E. Magin¹.



¹ von Karman Institute for Fluid Dynamics ² Politecnico di Milano



Outline

- Introduction
 - QARMAN
 - Cork-phenolic TPS
 - Pyrolysis
 - Shape Change
 - SCIROCCO Case Definition
 - CFD Solver Capabilities
- Results
 - Effect of Pyrolysis
 - Effect of Recession
- Conclusions



QARMAN is the "QubeSat for Aerothermodynamic Research and Measurements on AblatioN"

- Main objective is to demonstrate the viability of a CubeSat as a re-entry platform
- One of the main challenges is the thermal protection of its components
- Thermal Protection Systems
 - Nose: cork-phenolic (Amorim P50)
 - Side walls: coated titanium panels
- Plasma Wind Tunnel testing
 - VKI Plasmatron to study aerothermochemistry of cork ablation
 - CIRA Scirocco for a full-scale model



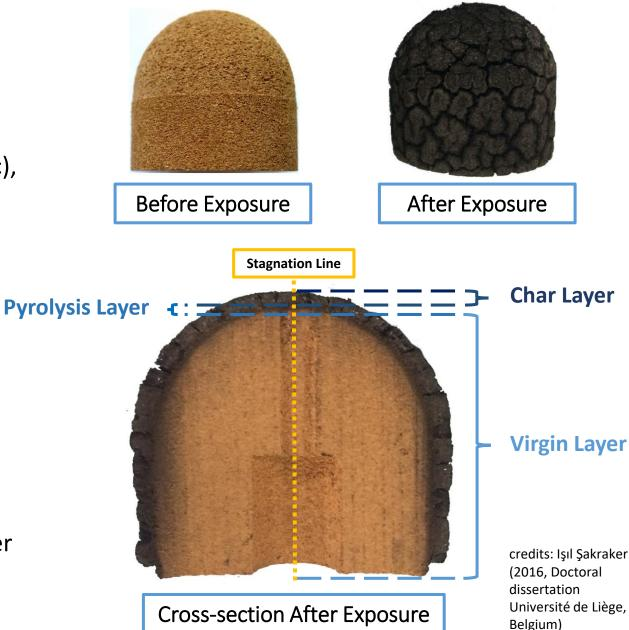




Pyrolysis gas elemental composition is found from experimental results

- Unlike more common ablators (carbon-phenolic), cork itself pyrolyzes in addition to the resin when exposed to heat
- Analyzing the cooling effect due to pyrolysis requires the knowledge of the elemental compositions of
 - Cork
 - Phenol
 - Resultant pyrolysis gas
- Layered structure of the cork samples tested in the VKI Plasmatron are examined
- Mass balance between states of before and after heat exposure is established

PYROLYSIS





Mass loss due to ablation and pyrolysis is inherently accompanied by shape change in the form of surface recession

- Ideal approach:
 - Fully coupled flow and material phenomena
 - Requires accurate modelling of internal decomposition and knowledge of detailed material properties
 - Rigorous implementation
- Selected approach:
 - Steady-state CFD with gas-surface interactions
 - **Recession speeds** are found from CFD by extracting the **mass blowing rates** from an initial solution
 - Points along the ablative wall are recessed in the surface normal direction in iterative steps
 - New mesh is computed and CFD is reran





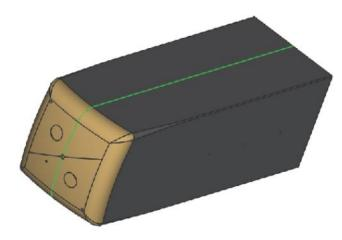
QARMAN model in SCIROCCO

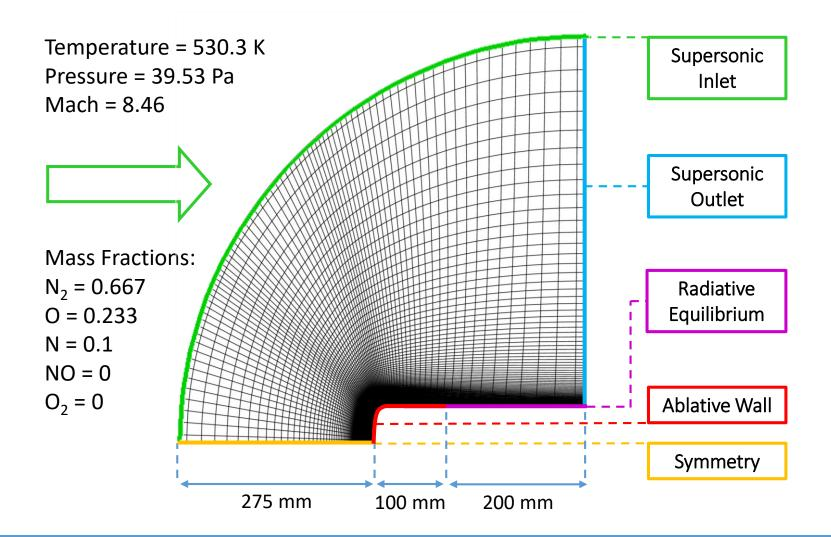
Credits: Davide Masutti



QARMAN model in SCIROCCO conditions

- Simplified 2D geometry without panels
- Half of the perpendicular cross-section
- Single block structured grid with 11925 cells in Gambit







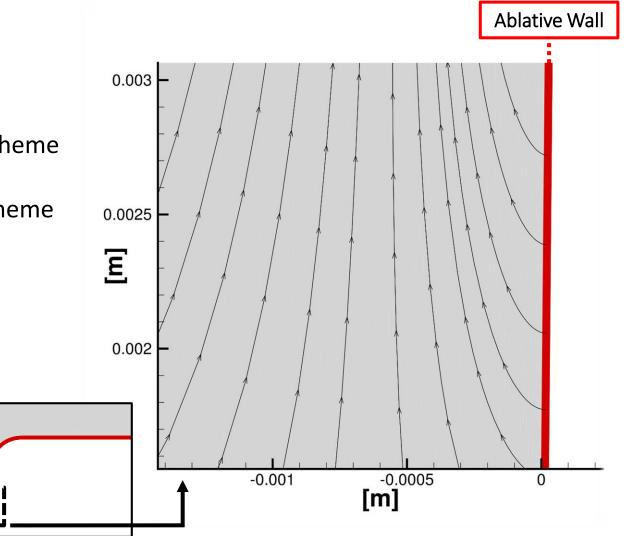
COSMIC in-house finite volume code is coupled with the **Mutation++** library to compute ablation

COSMIC

- Second order in space and time
- Convective flux discretization with AUFS scheme with Van Albada limiter
- Diffusive flux discretization with central scheme

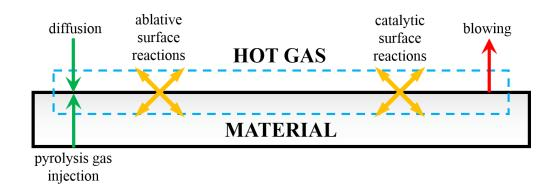
Mutation++

- Gas Surface Interaction module (mass and energy balances at the surface)
- Homogeneous chemistry
- Thermodynamic properties
- Transport properties





Species surface mass balance



- Finite-rate ablation model to calculate mass fluxes
- v ≠ 0, due to blowing

von KARMAN INSTITUTE

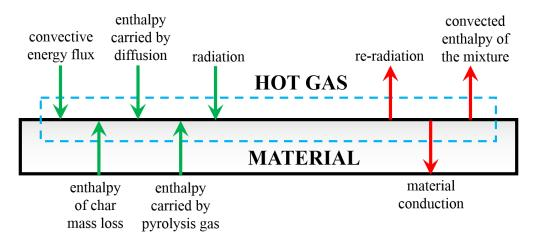
FOR FLUID DYNAMICS

 Blowing rates are computed directly, no need for further corrections on heat fluxes

$$(\rho_i v)_w + \left(\rho_i v_i^d\right)_w = \dot{\omega}_{i_w} + \dot{m}_g y_{i_g} \qquad (\rho v)_w = \dot{m}_c + \dot{m}_g = \dot{m}_{total}$$

$$\dot{m}_c = \sum_{i}^{N} \dot{\omega}_{i_W} \qquad \phi = \frac{\dot{m}_g}{\dot{m}_c} = \left(\frac{\rho_v}{\rho_c} - 1\right) \qquad \dot{s} = \frac{\dot{m}_c}{\rho_c}$$

Species surface energy balance

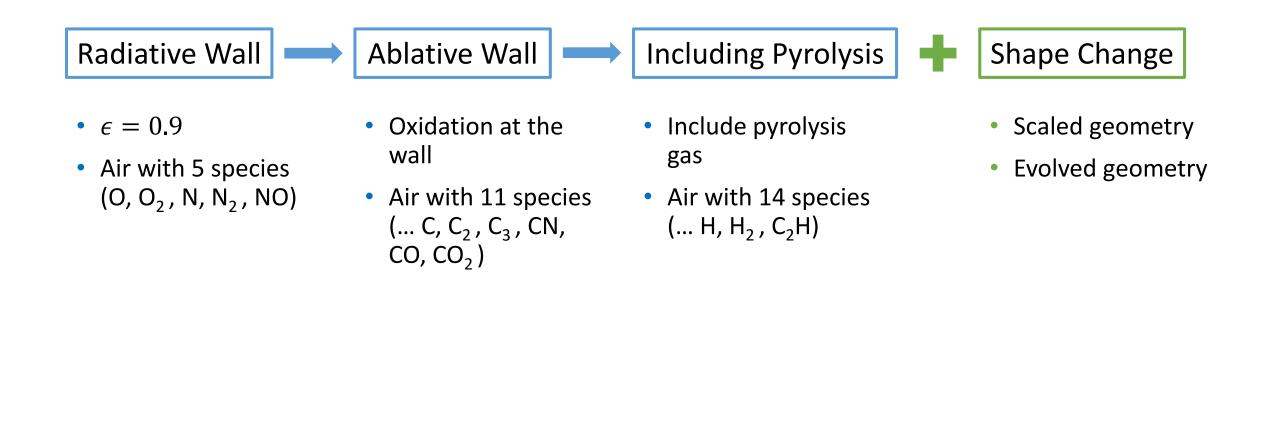


- Steady-state conduction at the surface
- Constant speed recession
- Time-independent temperature profile within material

$$\lambda_{w} \frac{\partial T}{\partial r}\Big|_{w} - \sum_{i}^{N} \left(h_{i}\rho_{i}v_{i}^{d}\right)_{w} + \dot{m}_{g}h_{g} + \dot{m}_{c}h_{c} = (h\rho v)_{w} + \dot{q}_{cond,s}^{ss}$$
$$\dot{q}_{cond,s}^{ss} = \lambda_{s_{w}} \frac{\partial T}{\partial r}\Big|_{s} = \dot{s}\left(\rho_{c_{w}}h_{c_{w}} - \rho_{v_{in}}h_{v_{in}}\right) + \dot{m}_{g}h_{g}$$

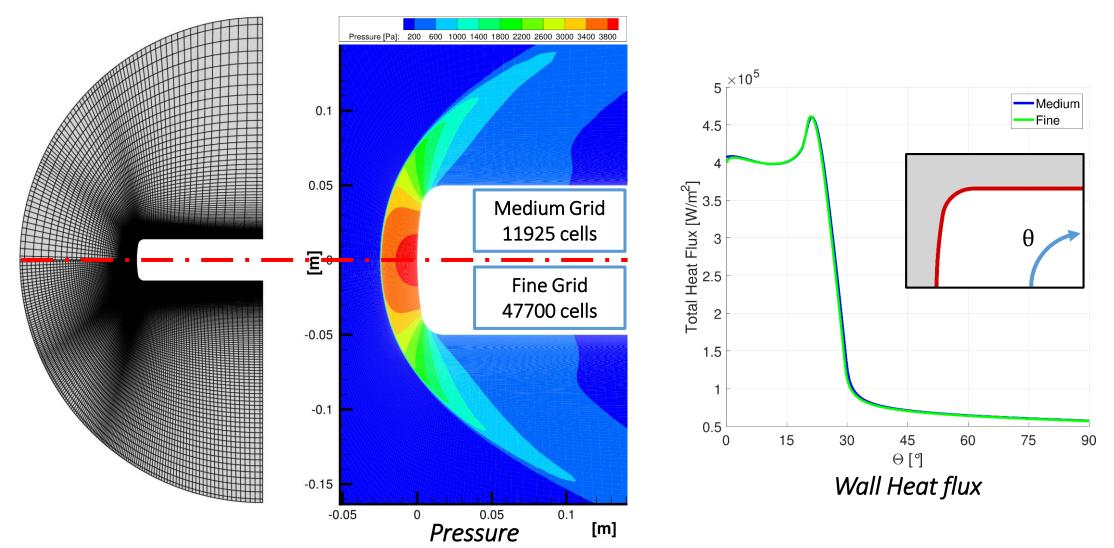


Roadmap for the analysis





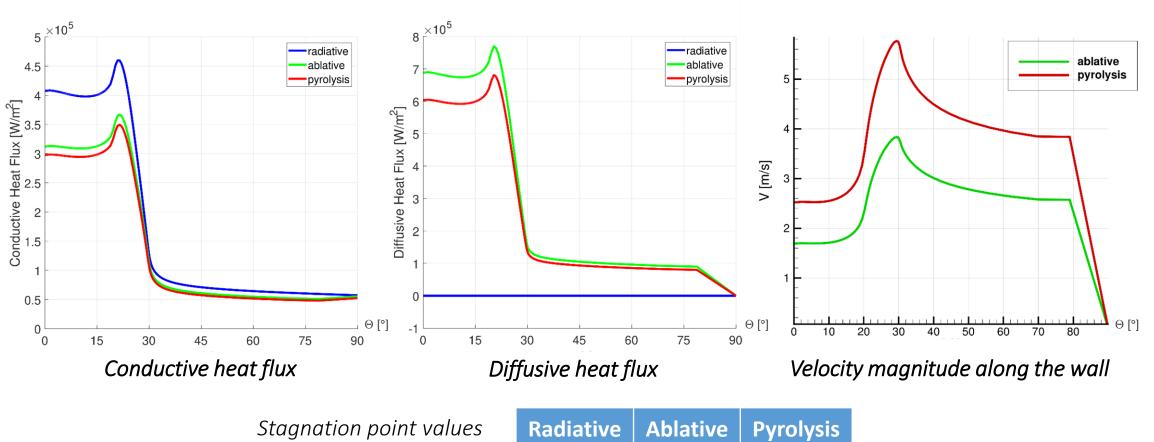
Grid independence for radiative equilibrium wall





GRID INDEPENDENCE

Radiative, ablative and pyrolysis gas included cases

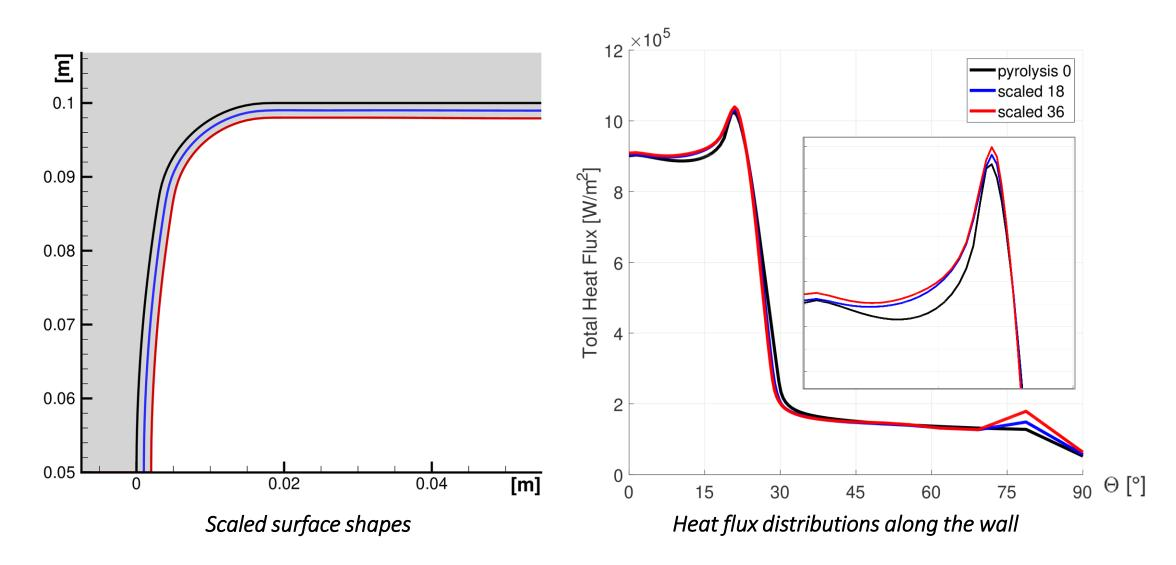


Stagnation point values	Radiative	Ablative	Pyrolysis
Temperature [K]	1681	1882	1789
Recession Speed [mm/s]	-	0.0366	0.0550



EFFECT OF ABLATION AND PYROLYSIS

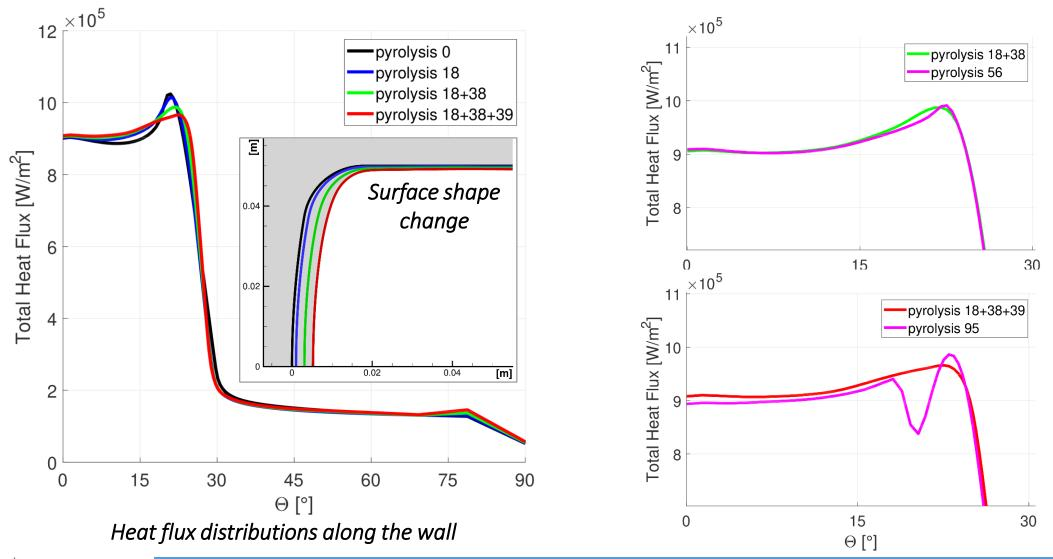
Surface and heat flux variation: Scaled geometry





EFFECT OF RECESSION: SCALED CASES

Surface and heat flux variation: Evolved geometry



VON KARMAN INSTITUTE

EFFECT OF RECESSION: EVOLVED CASES

Conclusions

- Cork-phenolic TPS elemental composition successfully identified based on literature and test data
- First coupled flow-ablation-pyrolysis simulation of the QARMAN re-entry CubeSat performed using the GSI module of the VKI Mutation++ Library and Cosmic CFD solver
- Findings:
 - Cork-phenolic pyrolysis effectively cools the surface
 - Heat flux evolution governed by shape change rather than radius of curvature variation
 - Recessing QARMAN TPS for long periods based on initial solution fails to capture the correct evolution of the shape and deteriorates the heat flux
 - Iterative steps are required to adapt to changes in recession speeds



Thank you for your attention.

15th International Planetary Probe Workshop 14/06/2018

Ata Onur Başkaya¹

A. Turchi¹, G. Bellas-Chatzigeorgis¹, P. F. Barbante², T. E. Magin¹.



¹ von Karman Institute for Fluid Dynamics ² Politecnico di Milano

