

## Grade and Colorado Academic Standard

Grade level: 4

Content Area: Reading, Writing, and

Communicating

Colorado Academic Standard information

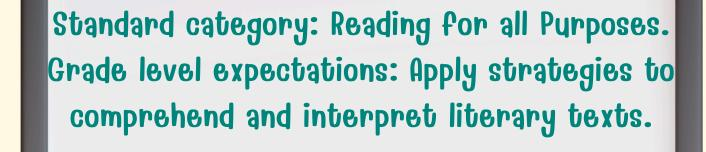
retrieved from

View the full standards at

https://www.cde.state.co.us/standardsandinstruction/standards

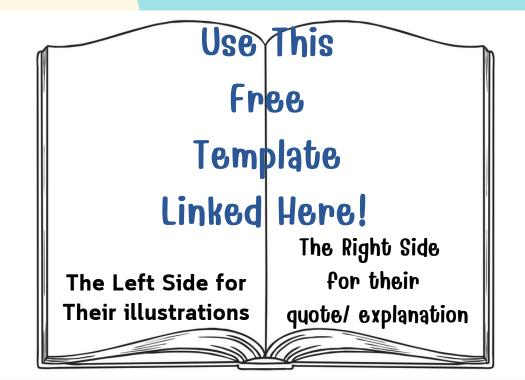
https://www.cde.state.co.us/apps/standards

Evidence outcome: Use Key Ideas and Details to describe in depth a character, setting, or event in a story or drama, drawing on specific details in the text (for example: a character's thoughts, words, or actions).



### Activity Overview

In this activity, students will work in pairs or individually to complete the assignment. The students will be asked to pick their favorite scene from the book as well as a character and the setting they were in and illustrate their own picture of it. For example, a student could choose the part from Escape from Mr. Lemoncello's Library where Kyle Keeley feels excited when he enters the library for the first time and illustrate his mood and the setting he is in. They can infer how they would feel in this situation to further draw a connection between the book characters and the students. This book is a graphic novel, so the students can draw inspiration from the book!

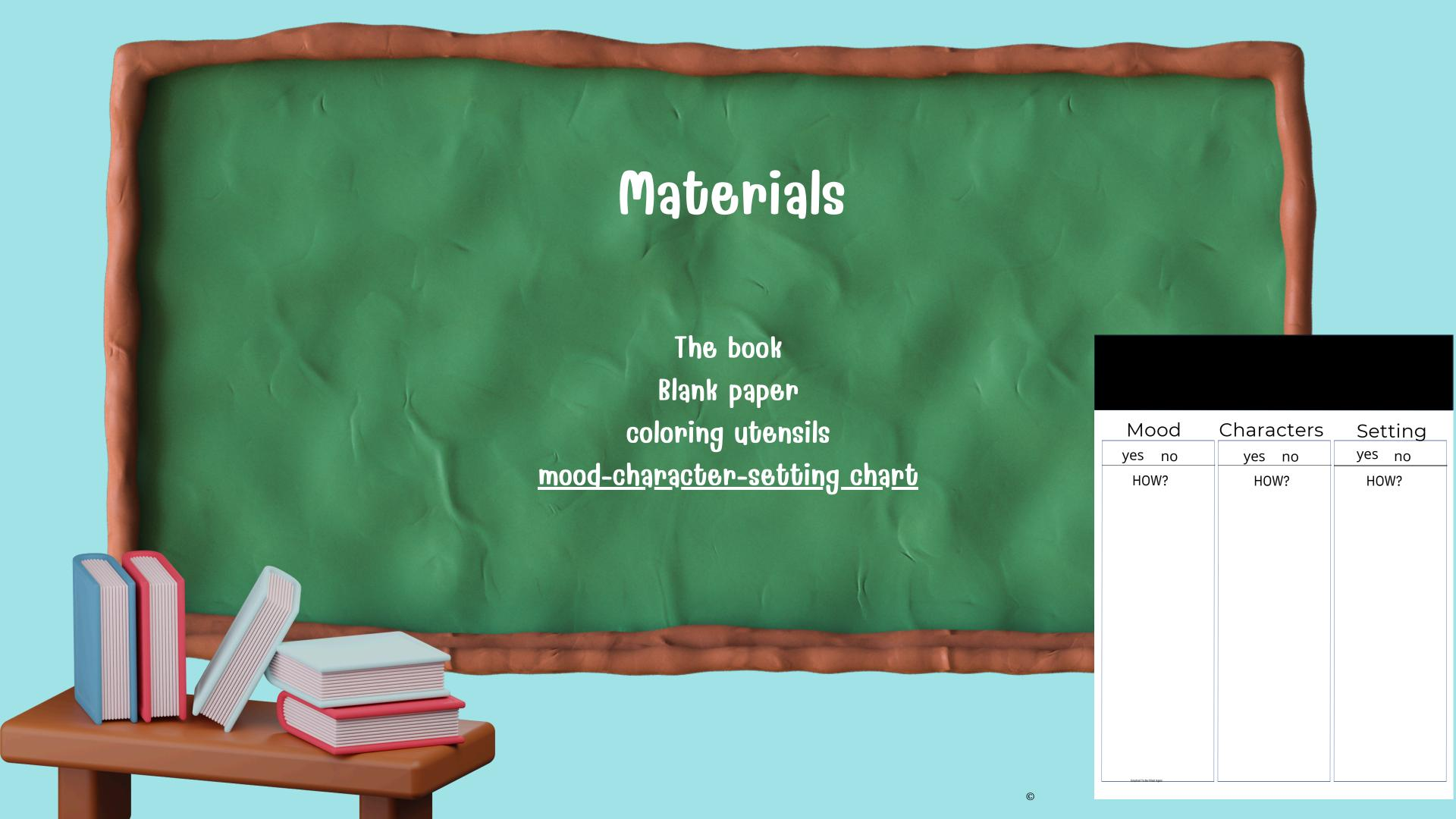













#### Directions

- Stydents can work in pairs or as individuals.
- Set up stations with all required materials for students to complete the activity!
- Have students pick a passage from the book and re-read through it.
  As they read, they will choose a character, define the mood that character was in, and the setting the character was in. Pick a scene!
- Then on their chart, they will draw their favorite characters, their mood, and the setting. Make sure they place the exact quote from the book below their illustrations!
- After they completed the illustration, the students will draw a connection between them and their character by explaining how they would react/feel in this scene.
  - After the students are done working, they can do a gallery walk around the classroom and find their classmates favorite scenes and how they illustrated it.





### Additional Suggestions



Another fun aspect you could add is time for each student or pair to share their thought process and explain why they picked the character, setting, and mood to the rest of the class. Or even add a Q&A section!

You can always change the different categories students will illustrate to fit what matches your class best!







We also hope you can join us on Saturday, November 9 at the Boulder Public Library to meet Chris Grabenstein and hear more about Escape from Mr. Lemoncello's Library inperson...along with other authors and illustrators! For more information, visit <a href="https://www.colorado.edu/event/bookfest">https://www.colorado.edu/event/bookfest</a>

# Join us

The CU Boulder School of Education and Boulder Bookstore present

#### **2024 Children's Book Festival**

Saturday, November 9 | Boulder Public Library













#### Join us on Saturday, November 9, 2024 | 10 a.m. - 5 p.m.

Boulder Public Library (Main Branch) - 1101 Arapahoe Ave. Free parking available

This free event includes author talks, a panel for educators, book sales and signing, children's activities and more. Come for part of the event, or stay for the day!

Free educational resources available on our website. Continuing Education Units (CEUs) available for teachers and librarians.

Support provided by the CU Boulder Office for Public and Community Engaged Scholarship



Learn more and register at colorado.edu/event/bookfest





