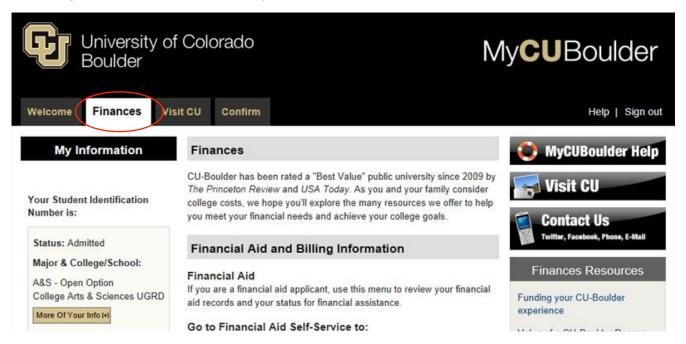


# Step-by-Step Guide to the Scholarship Application in MyCUBoulder

**1.** Navigate to the **Finances** tab in <u>MyCUBoulder</u>.



- 2. Scroll down to the Scholarship Application and Reporting Private Scholarships section.
- 3. Click "Start Scholarship Application".

### Scholarship Application / Report Private Scholarships

#### Scholarship Application

Now that you have submitted an application for admission you can apply for scholarships. The most important thing to keep in mind is that you don't need to be admitted to CU-Boulder to apply for scholarships. The application opens in November and the deadline to apply is March 1.

Available scholarships: You can access information about CU-Boulder scholarships at the Office of Financial Aid's Scholarship Services site. You must complete and submit the application by 11:59 p.m. MT, March 1, 2016. To get started just click on the link below.

#### Start Scholarship Application

Athletic & Music Scholarships: These are occasionally available through the Department of Intercollegiate Athletics and the College of Music. They offer full or partial scholarships for very talented individuals. You can contact these offices directly:

- 1. Department of Intercollegiate Athletics, Dal Ward Athletic Center, University of Colorado Boulder, 368 UCB, Boulder CO 80309-0368, 303-492-7931
- 2. College of Music, University of Colorado Boulder, 301 UCB, Boulder CO 80309-0301, 303-735-2283

## Private Scholarships Instructional Information

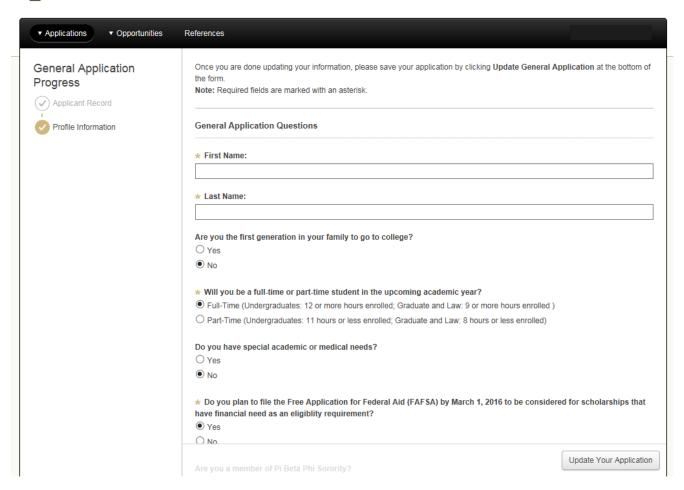
Private scholarships are awarded by organizations outside of the university. Scholarship Services has resources and tips on finding private scholarships. The organization sponsoring the scholarship selects the recipient and sends the funds to the university on the recipient's behalf. Because federal regulations do not permit students to receive financial aid over their cost of attendance, all scholarships must be reported to and processed through Scholarship Services in the Office of Financial Aid.

#### Report Private Scholarships

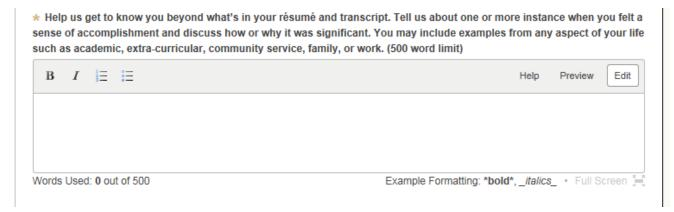
**4.** Now you are in the scholarship application where you will answer questions for the general application.

# **Be Boulder.**

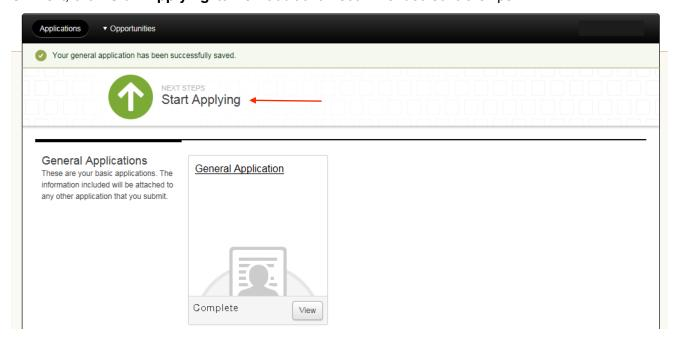




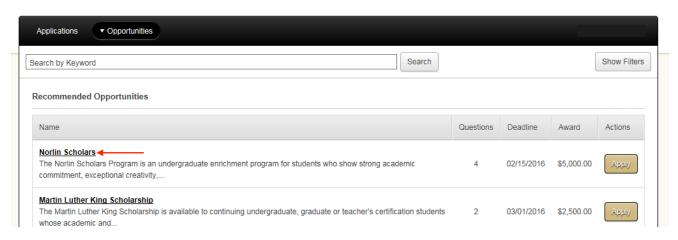
**5.** Complete the essay portion of the general application. If your essay is not ready, you may 'Finish and Submit' your application and return to it later. Updates can be made to the general application until the application deadline.



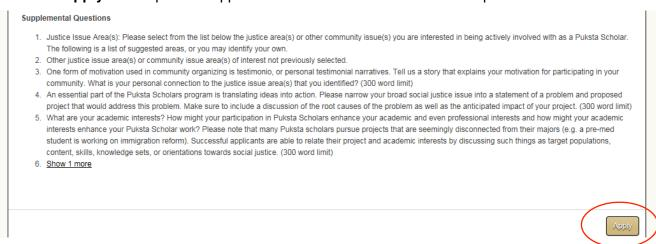
**6.** Next, click 'Start Applying' to view additional recommended scholarships.



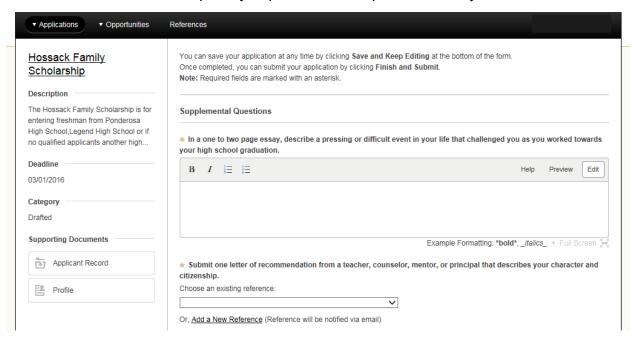
7. Click on a scholarship name to view the full description, requirements and more details.



**8.** Click '**Apply**' to complete an application for a recommended scholarship.



**9.** Recommended scholarships may require additional questions, essays and or references.



**10.** Click on 'Applications' to view the status of your general and additional applications.

