Study Abroad Stats at a Glance
2009-2010

Study Abroad Programs
Office of International Education
UNIVERSITY OF COLORADO BOULDER

Participation by Region & Country

Participation by Region

Region	% of Total	Total	Academic Year	Calendar Year	Fall	Spring	Summer	Winter
Africa	5.4%	**55**	1	0	17	21	16	0
Americas	9.3%	**95**	5	0	30	39	21	0
Asia	8.6%	**88**	14	2	23	20	29	0
Europe	52.8%	**540**	28	1	137	206	168	0
Middle East	2.6%	**27**	4	0	5	6	3	9
Oceania	12.2%	**125**	1	0	53	71	0	0
Worldwide (Semester at Sea)	9.0%	**92**	0	0	23	32	37	0

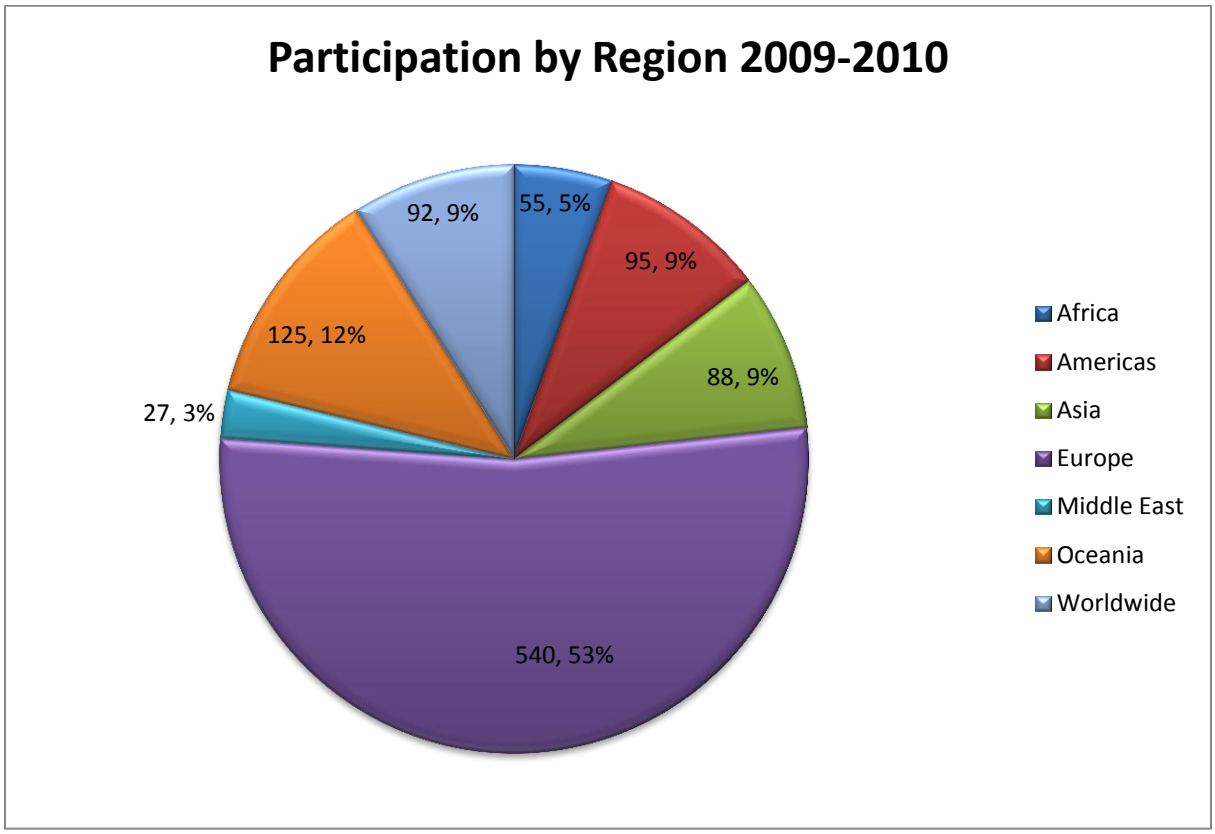

CU-BOULDER STUDY ABROAD PROGRAMS
Center for Community 2249 Willard Loop Drive, Suite S355, University of Colorado Boulder, Boulder, CO 80309-0123
Phone: 303-492-7741 • Fax: 303-492-5185 • studyabr@colorado.edu • http://studyabroad.colorado.edu

Study Abroad Stats at a Glance
2009-2010

Study Abroad Programs
Office of International Education
UNIVERSITY OF COLORADO BOULDER

Top 10 Destinations by Country

Country	Participants
Spain	143
Italy	111
Worldwide	92
Australia (tie)	90
England (tie)	90
France	64
China	45
New Zealand	31
South Africa	26
Germany (tie)	24
Japan (tie)	24
Costa Rica (tie)	22
Czech Republic (tie)	22
Denmark (tie)	22
Argentina	20

Study Abroad Program Participation over Time

Student Participation on CU-Boulder Study Abroad Programs	**04-05**	**05-06**	**06-07**	**07-08**	**08-09**	**09-10**
Year participants (calendar & academic yr)	92 (8.6%)	78 (7%)	66 (6.5%)	56 (5.7%)	50 (4.7%)	56 (5.5%)
Fall participants	355 (33.4%)	330 (29.6%)	275 (27.2%)	322 (32.8%)	302 (28.3%)	288 (28.2%)
Spring participants	424 (39.9%)	454 (40.8%)	450 (44.6%)	396 (40.3%)	426 (39.9%)	395 (38.6%)
Summer participants	191 (17.9%)	251 (22.5%)	219 (21.7%)	208 (21.2%)	290 (27.2%)	274 (26.8%)
Winter interim participants	1 (.09%)	1 (.08%)	0 (0.0%)	0 (0.0%)	0 (0.0%)	9 (0.88%)
TOTAL	**1,063**	**1,114**	**1,010**	**982**	**1,068**	**1,022**
Percent change from previous year	11.6	4.1	-9.3	-2.7	8.76	-4.3

CU-BOULDER STUDY ABROAD PROGRAMS
Center for Community 2249 Willard Loop Drive, Suite S355, University of Colorado Boulder, Boulder, CO 80309-0123
Phone: 303-492-7741 • Fax: 303-492-5185 • studyabr@colorado.edu • http://studyabroad.colorado.edu

Study Abroad Stats at a Glance
2009-2010

Study Abroad Programs
Office of International Education
UNIVERSITY OF COLORADO BOULDER

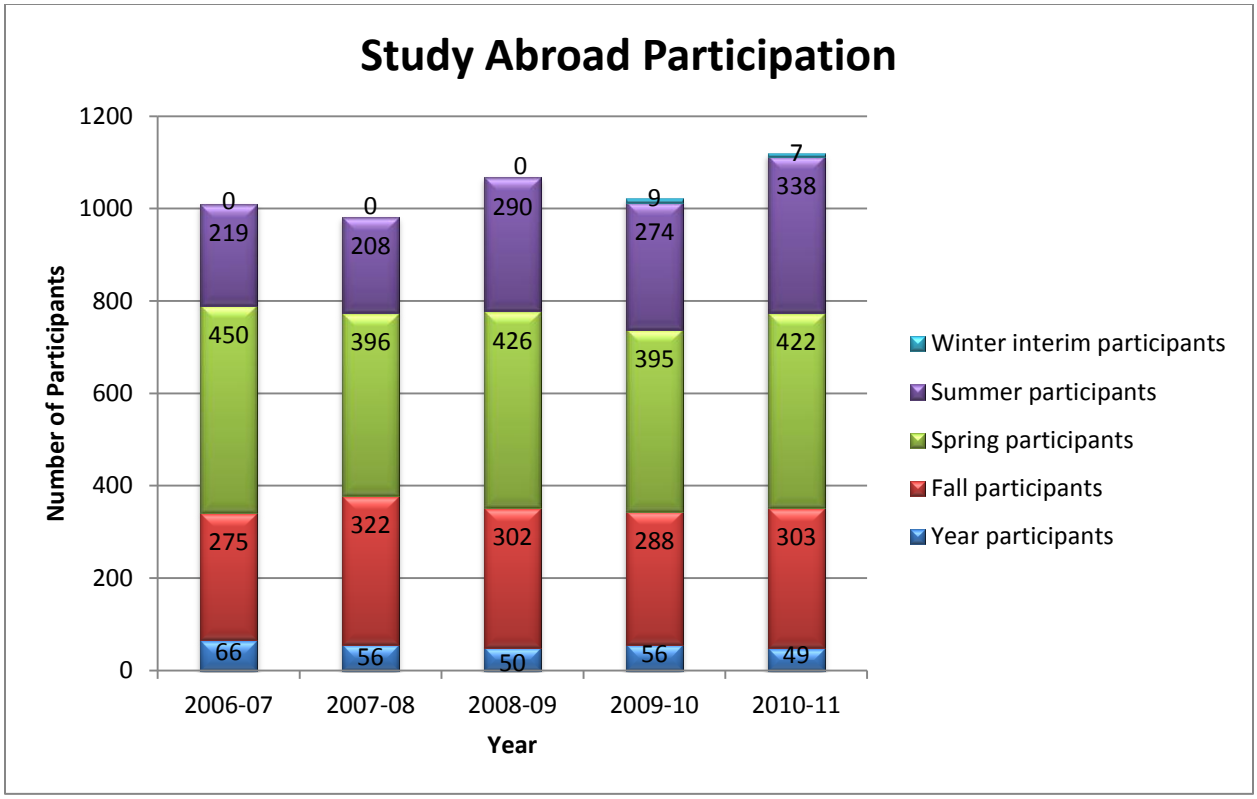

Participation by Schools/Colleges and Majors

These charts include CU-Boulder double majors and double degree candidates (thus total equals more than the number of CU-Boulder students going abroad). Major information for non CU-Boulder students is not included.

All Schools & Colleges	**07-08**	**08-09**	**09-10**
Architecture & Planning	20	30	37
Arts & Sciences	714	728	670
Business	172	173	182
Engineering	49	45	69
A&S Graduate	3	8	3
Journalism	59	61	49
Law	0	12	5
Music	5	3	1
Teacher certification (Education)	15	0	0

Students by number of programs attended. Note: Due to software issues out of our control, the 2008-09 data does not include the 2nd degree of any double-degree students.

CU-BOULDER STUDY ABROAD PROGRAMS
Center for Community 2249 Willard Loop Drive, Suite S355, University of Colorado Boulder, Boulder, CO 80309-0123
Phone: 303-492-7741 • Fax: 303-492-5185 • studyabr@colorado.edu • http://studyabroad.colorado.edu

Study Abroad Stats at a Glance
2009-2010

Study Abroad Programs
Office of International Education
UNIVERSITY OF COLORADO BOULDER

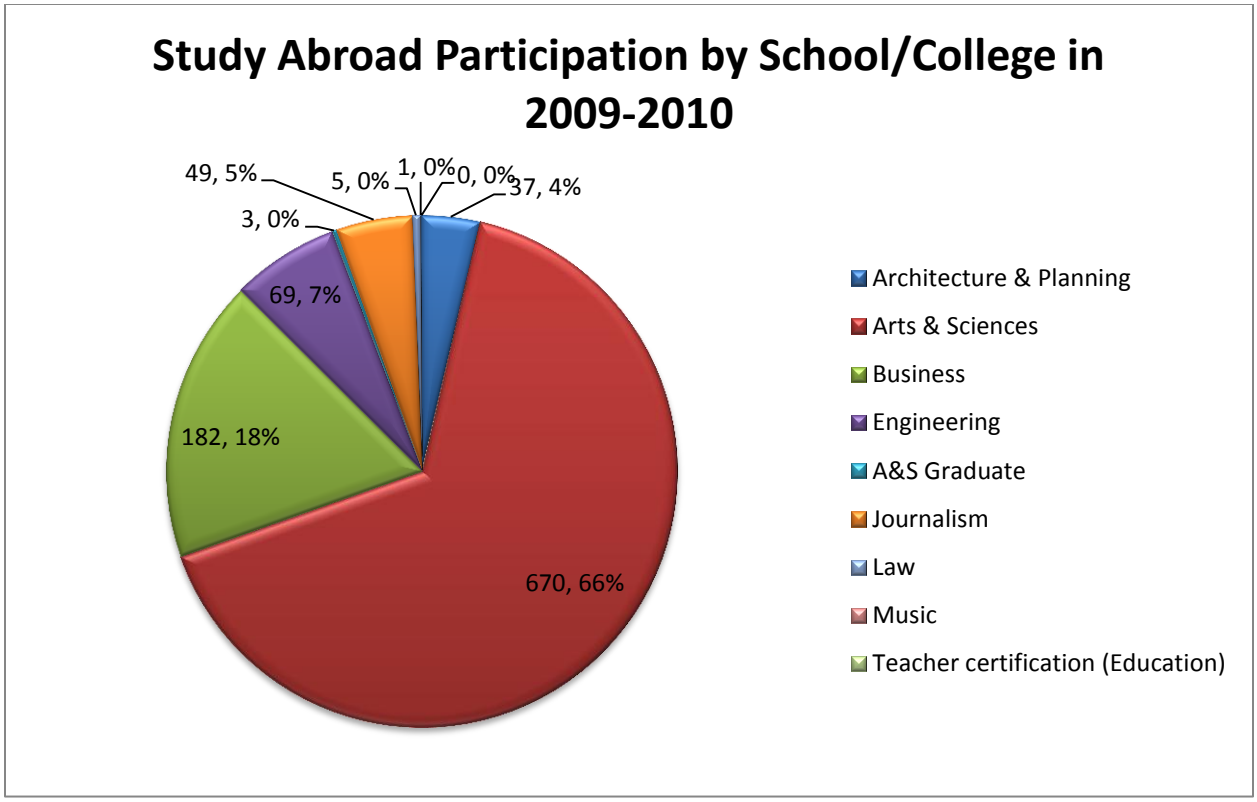

Top 15 Majors	2009-2010
1. International Affairs	114
2. Psychology	95
3. Finance	76
4. Sociology	54
5. English	46
6. Spanish	44
7. History (tie)	43
8. Political Science (tie)	43
9. Marketing	37
10. Management	36
11. Environmental Studies	35
12. Fine Arts - Studio Arts	34
13. Communication	33
14. Anthropology (tie)	29
15. Integrated Physiology (tie)	29

CU-BOULDER STUDY ABROAD PROGRAMS
Center for Community 2249 Willard Loop Drive, Suite S355, University of Colorado Boulder, Boulder, CO 80309-0123
Phone: 303-492-7741 • Fax: 303-492-5185 • studyabr@colorado.edu • http://studyabroad.colorado.edu